

UNFCCC

AM0057 / Version 03 Sectoral Scope: 04 and 13 EB 55

Draft revision to the approved baseline and monitoring methodology AM0057

"Avoided emissions from biomass wastes through use as feed stock in pulp and paper, cardboard, fibreboard production or in bio-oil production"

I. SOURCE AND APPLICABILITY

Source

This baseline and monitoring methodology is based on the following proposed new methodology:

• NM0220: "Avoided emissions from biomass wastes through use as feed stock in pulp and paper production, Kunak, Sabah", whose baseline and monitoring methodology and project design document were prepared by SV Carbon, Malaysia.

This methodology also refers to the latest approved version of the following tools:

- "Tool for the demonstration and assessment of additionality";
- "Tool to determine methane emissions avoided from disposal of waste at a solid waste disposal site";
- "Tool to calculate project or leakage CO₂ emissions from fossil fuel combustion";
- "Tool to calculate baseline, project and/or leakage emissions from electricity consumption";
- "Tool to determine project emissions from flaring gases containing methane".

For more information regarding the proposed new methodology and the tools as well as their consideration by the Executive Board please refer to <<u>http://cdm.unfccc.int/goto/MPappmeth</u>>.

Selected approach from paragraph 48 of the CDM modalities and procedures

"Emissions from a technology that represents an economically attractive course of action, taking into account barriers to investment".

Definitions

For the purpose of this methodology, the following definitions apply:

Agricultural wastes include by-products and residues or waste streams from food production and processing, but excludes wastes from wood production and processing and municipal solid waste.

Pyrolysis is thermal decomposition occurring in the absence of oxygen.



AM0057 / Version 03 Sectoral Scope: 04 and 13 EB 55

UNFCCC

Applicability

The methodology is applicable for project activities using agricultural wastes as feed stock for: pulp and paper, card board, fibre board production or bio-oil production, where the end product is similar in characteristics and quality to existing high quality products in the market and does not require special use or disposal methods.

The following conditions apply to the methodology:

- The project activity is the construction of a new pulp and paper, cardboard, fibreboard production facility or bio-oil production facility that uses agricultural wastes as feedstock;
- The waste should not be stored in conditions that would lead to anaerobic decomposition and, hence, generation of CH₄;
- The pulp and paper, cardboard, fibreboard or bio-oil produced with the agricultural wastes is of similar characteristics and quality to existing high quality products in the market and does not require special use or disposal methods;
- During the production of pulp and paper, cardboard or fibreboard no significant additional process leading to emissions of greenhouse gas compared to the baseline scenario, except for electricity and fossil fuel consumption, is envisaged (an example of this can be the use of substance produced with highly GHG intensive activities). If this is the case, then the project participant must submit a request for deviation to include emissions from this source;
- Emission reductions are **only** claimed for avoidance of methane emissions when it can be demonstrated that the agricultural residues are left to decompose anaerobically;
- In the case of bio-oil, its production does not involve a process that leads to emissions of greenhouse gas except for those arising directly from pyrolysis, or associated with electricity or fossil fuel consumption;
- In case the biomass is combusted for the purpose of providing heat or electricity to the plant, the biomass fuel is derived from biomass residues, as specified in ACM0006;
- In the case of bio-oil, the pyrolysed residues (char) will be further combusted and the energy derived thereof used in the project activity. The residual waste from this process does not contain more than 1% residual carbon.

The on-site energy generation source supplying energy to the production plant can be a CDM project activity. To allow this option, only the amount of agricultural waste used as a feedstock in the project activity shall be considered for the purpose of calculating baseline emissions. For this purpose, the amount of agricultural waste recovered and supplied to the production plant, but used for other purposes such as heat and power production also needs to be monitored.





II. BASELINE METHODOLOGY PROCEDURE

Project boundary

The spatial extent of the project boundary is the site of the project activity where the production plant is established. This includes the facilities for processing the agricultural waste, any on-site electricity generation and/or consumption, onsite fuel use, and the thermal energy generation.

The project boundary should include the transportation of the agricultural waste to the production plant in the case where transport distances have increased compared to the conventional handling of the waste.



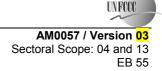
UNFCCC

AM0057 / Version 03 Sectoral Scope: 04 and 13 EB 55

Table 1: Summary of gases and sources included in the project boundary, and justification / explanation where gases and sources are not included.

	Source	Gas	Included?	Justification / Explanation
	Source	CO_2	No	CO_2 emissions from the decomposition of
		002	110	organic waste are not accounted
ne	Emissions from	CH ₄	Yes	The major source of emissions in the
eli	decomposition of	0114	105	baseline
Baseline	agricultural waste	N ₂ O	No	N_2O emissions are small compared to CH_4
—	at the landfill site	2 -		emissions from landfills. Exclusion of
				this gas is conservative
		CO_2	Yes	Main greenhouse gas emitted
	Transportation of	CH ₄	No	Excluded for simplification. CH ₄
	agricultural waste			emissions are assumed to be very small
	to the project site	N ₂ O	No	Excluded for simplification. N ₂ O
				emissions are assumed to be very small
		CO ₂	Yes	CO ₂ emissions from the on site use of
	Emissions from			fossil fuels can be significant
	onsite use of fossil	CH_4	No	Excluded for simplification. CH ₄
	fuels			emissions are assumed to be very small
		N_2O	No	Excluded for simplification. N ₂ O
				emissions are assumed to be very small
		CO_2	Yes	CO ₂ emissions from on site use of
ity	Emissions from			electricity can be significant
ctiv	onsite use of	CH_4	No	Excluded for simplification. CH ₄
Y	electricity			emissions are assumed to be very small
ect		N_2O	No	Excluded for simplification. N ₂ O
Project Activity		<i></i>		emissions are assumed to be very small
d	Emissions from the	$\rm CO_2$	Yes	Main greenhouse gas emitted
	transport of waste	CH ₄	No	Excluded for simplification. CH ₄
	produced in the			emissions are assumed to be very small
	plant from the manufacturing	N ₂ O	No	Excluded for simplification. N ₂ O
	process to a			emissions are assumed to be very small
	disposal site			
		CO ₂	No	The CO ₂ emitted is considered carbon
	Emission of		1.0	neutral
	greenhouse gases	CH ₄	Yes	CH_4 may be emitted in the off-gas from
	in the off-gas from	24		the pyrolysis process
	the pyrolysis	N ₂ O	Yes	N_2O may be emitted in the off-gas from
	process	2		the pyrolysis process





Identification of the baseline scenario

Project proponents shall determine the most plausible baseline scenario through the application of the following steps:

Step 1. Identify all realistic and credible alternatives to the project activity

Project participants should use Step 1 of the latest version of the "Tool for the demonstration and assessment of additionality", to identify all realistic and credible baseline alternatives. In doing so, relevant policies and regulations related to the management of agricultural waste should be taken into account. Such policies or regulations may include local regulation on open burning of the agricultural waste, incentives for use of the agricultural waste for energy production, etc. In addition, the assessment of alternative scenarios should take into account local economic and technological circumstances.

Realistic and credible alternatives should be developed separately regarding:

- (1) How the agricultural waste would have been treated? and
- (2) (i) What is the alternative feedstock for pulp and paper, cardboard or fibreboard production? or
 - (ii) What is the most likely alternative for the production of bio-oil?

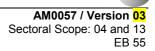
For the baseline for the agricultural waste (1) at least the following alternatives should be analysed:

- B1: Use of agricultural waste as material for pulp and paper, card board or fibre board or bio-oil production, not implemented as a CDM project;
- B2: The agricultural waste is dumped or left to decay under mainly aerobic conditions, such as stockpiling;
- B3: The agricultural waste is dumped or left to decay under clearly anaerobic conditions, such as landfilling;
- B4: The agricultural waste is burnt in an uncontrolled manner without utilizing it for energy purposes;
- B5: The agricultural waste is used for heat and/or electricity generation or as other source of energy in other projects;
- B6: The agricultural waste is used for non-energy purposes, e.g. as mulching

For the production of pulp and paper, cardboard or fibreboard, (2)(i) at least the following alternatives should be analysed:

- P1: The project activity undertaken without CDM;
- P2: Construction of a new pulp and paper, cardboard or fibreboard plant and paper production using other locally available sources of cellulose;
- P3: No installation of a new pulp and paper, cardboard or fibreboard plant at the project site but paper, card board or fibre board production in other new and/or existing paper, cardboard or fibreboard plants at other sites, using locally available cellulose typically used in the region.





UNFCCC

For the bio-oil production baseline, (2)(ii), at least the following alternatives should be analysed:

- O1: The project activity undertaken without CDM;
- O2: Construction of a new bio-oil plant and the production of bio-oil using other locally available sources of biomass;
- O3: No installation of a new bio-oil plant at the project site, but bio-oil production in other new and/or existing bio-oil plants at other sites in the region or outside the region, using a locally available source of biomass typically used in the region.

Step 2. Eliminate alternatives that face prohibitive barriers or are economically not attractive

Project participants should use Steps 2 of the latest version of the "Tool for the demonstration and assessment of additionality" to assess which of the above alternatives should be excluded from further consideration (e.g. alternatives facing prohibitive barriers or those clearly economically unattractive).

Step 3: Selection of baseline scenario

Where more than one credible and plausible alternative remains, project participants shall, as a conservative assumption, use the alternative baseline scenario that results in the lowest baseline emissions as the most likely baseline scenario. The least emission alternative will be identified for each component of the baseline scenario. In assessing these scenarios, any regulatory or contractual requirements should be taken into consideration.

The methodology is only applicable if:

- The most plausible baseline scenario for the agricultural waste is identified as the disposal of the waste in a landfill (Scenario B3); and
- In case of pulp and paper, cardboard or fibreboard production, the most plausible baseline scenario for the production of pulp and paper, cardboard or fibreboard is either P2 or P3;
- In case of bio-oil production, the most plausible baseline scenario for the production of bio-oil is either O2 or O3.

If the identified scenario is B3, then either of the following needs to be demonstrated to ensure that the condition is expected to last during the crediting period:

- Establish that the identified landfill(s) can be expected to accommodate the agricultural waste to be used for the project activity for the duration of the crediting period; or
- Establish that it is common practice in the region to dispose of the agricultural waste in solid waste management site (landfill).

Additionality

The additionality of the project activity shall be demonstrated and assessed using the latest version of the "Tool for the demonstration and assessment of additionality".



AM0057 / Version 03 Sectoral Scope: 04 and 13 EB 55

UNFCCC

The barriers may include the following:

- The use of agricultural waste may face technological barriers;
- The raw material is either not used or, in the case of pulp and paper, cardboard or fibreboard, less than 10% of production in the region is based on agricultural waste.

Baseline emissions

Baseline emissions include methane emissions from the agricultural wastes that would be dumped at the landfill as well as baseline emissions from production of pulp and paper, cardboard, fibreboard or bio-oil in the absence of the project activity in either a new plant at the project site (P2 or O2) or in other (new) production facilities using locally available feedstock typically used in the region in the absence of the project activity (P3 or O3). As a conservative simplification, baseline emissions from production of pulp and paper, cardboard or fibreboard are assumed to be zero.

Baseline emissions are calculated as follows:

$$BE_{y} = BE_{CH4,SWDS,y}$$
(1)

Where:

BEy = Baseline emissions in year y (tCO₂e/yr)
 BE_{CH4,SWDS,y} = Methane emissions avoided during the year y, calculated according to the latest approved version of the "Tool to determine methane emissions avoided from disposal of waste at a solid waste disposal site"

<u>Note</u>: For the purpose of this methodology, the value $W_{j,x}$ of the tool should correspond to the amount of agricultural waste used as feedstock for pulp and paper, cardboard, fibreboard or bio-oil production, which as per the leakage section has been demonstrated is surplus and would have been disposed of in the landfill.

Project emissions


Project emissions are calculated as follows:

$$PE_{y} = PE_{FC, j, y} + PE_{EC, y} + PE_{CO2, TR, y} + PE_{CO2, SWTR, y} + PE_{Py, y}$$
(2)

Where:

where.		
PE_y	=	Project emissions in year y (tCO ₂ e/yr)
$PE_{FC,j,y}$	=	Project emissions from fossil fuel combustion in process j during the year y (tCO2/yr)
$PE_{EC,y}$	=	Project emissions from electricity consumption by the project activity during the year
		y (tCO ₂ e/yr)
PE _{CO2,TR,y}	=	Project emissions from increased transport of agricultural waste to the plant in year y
		(tCO_2e/yr)
PE _{CO2, SWTR,y}	=	Project emissions from the transport of solid waste from the manufacturing process to
_		a disposal site (tCO ₂ e/yr)
$PE_{Py,y}$	=	Project emissions in the off-gas from the pyrolysis process in year y (tCO2e)





Project emissions from fossil fuel combustion ($PE_{FC,i,v}$)

The project emissions from fossil fuel combustion ($PE_{FC,j,y}$) will be calculated following the latest version of "Tool to calculate project or leakage CO₂ emissions from fossil fuel combustion". For this purpose, the processes *j* in the tool corresponds to all fossil fuel combustion in the production plant established as part of the project activity, as well as any other on-site fuel combustion for the purposes of the project activity.

Project emissions from electricity consumption by the project activity ($PE_{EC,y}$)

The project emissions from electricity consumption ($PE_{EC,y}$) will be calculated following the latest version of "Tool to calculate baseline, project and/or leakage emissions from electricity consumption". Electricity consumption by the project activity may include, *inter alia*, electricity consumption by the production plant or any electricity requirements for the treatment of the biomass. While it is stated in the tool that it is not applicable to cases where captive renewable power generation technologies installed at the project site supply the electricity consumed by the project activity, it is applicable for the purpose of this methodology on the condition that the biomass used for power and heat provision (if any) are from biomass residues.

Project emissions from transport of agricultural waste to the plant ($PE_{CO2,TR,y}$)

In cases where the agricultural waste is not generated directly at the project site, project participants shall determine CO_2 emissions resulting from transportation of the agricultural waste to the project plant.

Project participants may choose between two different approaches to determine emissions: an approach based on distance and vehicle type (Option 1) or on fuel consumption (Option 2).

Option 1:

Emissions are calculated on the basis of distance and the number of trips (or the average truck load):

$$PE_{CO2,TR,y} = N_{AW,y} \cdot AVD_{AW,y} \cdot EF_{km,CO2,y}$$
(3)

or

$$PE_{CO2,TR,y} = \frac{\sum_{k} BF_{PJ,k,y}}{TL_{AW,y}} \cdot AVD_{AW,y} \cdot EF_{km,CO2,y}$$
(4)

Where:

PE _{CO2,TR,y}	=	Project emissions from transport of agricultural waste to the plant in year y
		(tCO_2e/yr)
N _{AW,y}	=	Number of round trips (from and to) truck(s) made for the delivery of agricultural
		waste during the year y
$AVD_{AW,y}$	=	Average round trip distance (from and to) between the agricultural waste supply sites
		and the site of the project activity during the year y (km)
EF _{km,CO2,v}	=	Average CO ₂ emission factor for the trucks measured during the year y (tCO ₂ /km)

		UNFCCC/CCNUCC UNFCCC
CDM – Exe	cutive B	oard AM0057 / Version 03
		` Sectoral Scope: 04 and 13
		EB 55
$BF_{\text{PJ},k,y}$	=	Quantity of agricultural waste type k used for pulp and paper, card board, fibre board or bio-oil production as a result of the project activity during the year y (tons) For the purpose of determining $PE_{CO2,TR,y}$ this should include all agricultural waste (including those for the purpose of energy production)
TL _{AW,y}	=	Average truck load of the trucks used (tons)

Option 2:

Emissions are calculated based on the actual quantity of fossil fuels consumed for transportation of agricultural waste (including agricultural waste used for the purpose of energy production).

$$PE_{CO2,TR,y} = \sum_{i} FC_{TR,i,y} \cdot NCV_{i} \cdot EF_{CO2,FF,i}$$
(5)

Where:

PE _{CO2,TR,y}	=	Project emissions from transport of agricultural waste to the plant in year y (tCO ₂ e/yr)
FC _{TR,i,y}	=	Fuel consumption of fuel type <i>i</i> in trucks for transportation of agricultural waste
		during the year y (mass or volume unit)
EF _{CO2,FF,i}	=	CO_2 emission factor for fossil fuel type <i>i</i> (tCO ₂ /MJ)
NCV _i	=	Net calorific value of fuel (MJ)

Project emissions from transport of solid waste from the manufacturing process to a disposal site ($PE_{CO2, SWTR,y}$)

The applicability conditions require that the char from the pyrolysis process is combusted. Should the ash left over not be disposed of directly at the project site, project participants shall determine CO_2 emissions resulting from transportation of this solid waste to the disposal site.

As above, project participants may choose between two different approaches to determine emissions: an approach based on distance and vehicle type (Option 1) or on fuel consumption (Option 2).

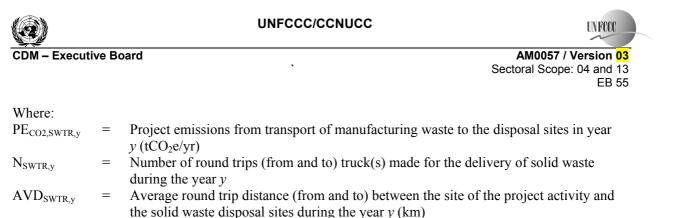
Option 1:

Emissions are calculated on the basis of distance and the number of trips (or the average truck load):

$$PE_{CO2,SWTR,y} = N_{SWTR,y} \cdot AVD_{SWTR,y} \cdot EF_{km,CO2,y}$$
(6)

or

$$PE_{CO2,SWTR,y} = \frac{\sum_{k} SW_{k,y}}{TL_{SWTR,y}} \cdot AVD_{SWTR,y} \cdot EF_{km,CO2,y}$$
(7)



					1				\mathcal{O}	2		~ ``								
EF _{km,CO2,y}	=	Aver	age (CO_2	emissio	on	factor	r for	the ti	ruck	ks n	neas	ured	dur	ing	the	yea	r y	(tCO ₂ /kn	n)
0777		~		0	4 . 4						•									

 $SW_{k,y}$ = Quantity of solid waste type k produced during the project activity during the year y (tons)

 $TL_{SWTR,y}$ = Average truck load of the trucks used to carry the solid waste (tons)

Option 2:

Emissions are calculated based on the actual quantity of fossil fuels consumed for transportation of solid waste.

$$PE_{CO2,SWTR,y} = \sum_{i} FC_{SWTR,i,y} \cdot NCV_{i} \cdot EF_{CO2,FF,i}$$
(8)

Where:

 $FC_{SWTR,i,y}$ = Fuel consumption of fuel type *i* in trucks for transportation of solid waste during the year *y* (mass or volume unit)

Project emissions in the off-gas from the pyrolysis process in year y (PE_{Pyy})

There may be significant GHG emissions in the off-gas from the pyrolysis process. Emissions from this source are calculated with the following options:

Option 1: Based on direct measurement of pyrolysis gas

$$PE_{Py,y} = SG_{y} \times MC_{N20,y} \times GWP_{N20} + SG_{y} \times MC_{CH4,y} \times GWP_{CH4}$$
(9)

Where:

where.		
$PE_{Py,y}$	=	Is the total emissions of N_2O and CH_4 after pyrolysis off-gas combustion in year y (tCO ₂ e)
SG_y	=	Is the total volume of off-gas from the pyrolysis process in year y (m3/yr)
MC _{N2O,,y}	=	Is the monitored content of nitrous oxide in the off-gas from pyrolysis in year y
		$(tN_2O/m3)$
GWP _{N2O}	=	Is the Global warming potential of nitrous oxide (tCO ₂ e/tN ₂ O)
MC _{CH4,y}	=	Is the monitored content of methane in the off-gas from pyrolysis in year y
		$(tCH_4/m3)$
GWP _{CH4}	=	Is the Global warming potential of methane (tCO ₂ e /tCH ₄)



AM0057 / Version 03 Sectoral Scope: 04 and 13 EB 55

UNFCCC

(11)

Option 2: Based on IPCC factors for waste

$$PE_{Py,y} = BF_{PJ,k,y} \times (EF_{N20} \times GWP_{N20} + EF_{CH4} \times GWP_{CH4}) \times 10^{-3}$$
(10)

$BF_{PJ,k,v}$	=	Quantity of agricultural waste type k used for pulp and paper, cardboard, fibreboard
г Ј , к , у		or bio-oil production as a result of the project activity during the year y (tons) For
		the purpose of determining PE _{CO2,TR,y} this should include all agricultural waste
		(including those for the purpose of energy production)
EF _{N2O}	=	Is the aggregate N ₂ O emission factor for waste combustion (kgN ₂ O/tonne of waste)
EF _{CH4}	=	Is the aggregate CH ₄ emission factor for waste combustion (kgCH ₄ /tonne of waste)

Tables 5.3 to 5.5 in chapter 5, volume 5 of IPCC 2006 guidelines should be used to estimate $\rm EF_{N2O}$ and $\rm EF_{CH4}.$

If IPCC default emission factor is used, a conservativeness factor should be applied to account for the high uncertainty of the IPCC default values. The level of the conservativeness factor depends on the uncertainty range of the estimate for the IPCC default N_2O and CH_4 emission factor. Project participants shall select the appropriate conservativeness factor from Table 3 below and shall multiply the estimate for the N_2O/CH_4 emission factor with the conservativeness factor.

Estimated uncertainty range (%)	Assigned uncertainty band (%)	Conservativeness factor where higher values are more conservative
Less than or equal to 10	7	1.02
Greater than 10 and less than or equal to 30	20	1.06
Greater than 30 and less than or equal to 50	40	1.12
Greater than 50 and less than or equal to 100	75	1.21
Greater than 100	150	1.37

Table 3:	Conservativeness	factors
----------	------------------	---------

If flaring of gas generated from pyrolysis takes place, then "Tool to determine project emissions from flaring gases containing methane" should be used to estimate methane emissions.

Leakage

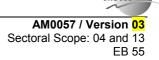
Leakage is calculated as follows:

$$LE_y = L_{y,disp} + L_{y,fossil} + L_{y,Me}$$

Where:

LE_y = Leakage in year y (tCO₂e/yr) L_{y,disp} = Leakage from possible disposition of recycled paper, recycled materials, or bio-oil production (tCO₂e/yr)





UNFCCC

$L_{y,fossil}$ = Leakage from the increased use of fossil fuel due to the replacement of biomass fuel with fossil fuel

 $L_{y,Me}$ = Leakage from the anaerobic breakdown of the bio-oil, produced in the project activity

Leakage from possible disposition of recycled paper, recycled materials or bio-oil $(L_{y,disp})$

In the case of pulp and paper, cardboard or fibreboard production, leakage can conceptually occur if the implementation of the project activity leads to a situation where other raw materials for pulp and paper, cardboard or fibreboard production will be replaced by agricultural waste and eventually end up in a landfill and thus give rise to GHG emissions. This can be assumed not to occur under the following circumstances:

- There is negligible use of recycled pulp and paper or recycled materials in the region for the quality of pulp and paper, cardboard or fibreboard produced by the project activity;
- When it can be clearly demonstrated (e.g. according to the category of pulp and paper, cardboard or fibreboard produced) that the project activity will replace virgin pulp and paper from hard or soft wood.

In all other cases, leakage could occur since there is a possibility that the pulp and paper, cardboard or fibreboard produced from the project activity replaces recycled paper or recycled materials, which in turn could be landfilled. For the purpose of estimating this leakage, if there is an increase in amount of collection and use of recycled paper or recycled materials for pulp and paper, cardboard or fibreboard production in the country/region of the CDM project activity during the operation of the plant, then this type of leakage can be ignored. If there is a reduction in the amount of collection of paper for recycling in the country/region then the reduction in recycled amount (but not more than the production of the plant) must be calculated as leakage, and emissions calculated on the assumption that this amount of paper is landfilled.

In the case of bio-oil, leakage can conceptually occur in either of the following two cases:

- Bio-oil production in the project activity displaces agricultural waste-based bio-oil production elsewhere, potentially leading to the dumping of biomass feedstock no longer required by the displaced plant in a solid waste disposal site, which could result in methane emissions from subsequent anaerobic decay;
- Bio-oil produced by the plant displaces bio-oil produced elsewhere, potentially leading to the dumping of unused bio-oil in a solid waste disposal site, which could result in methane emissions from subsequent anaerobic decay. (Although this is highly unlikely to affect emission reductions as: (i) if the plant whose production is being displaced is a CDM project, such dumping of unused bio-oil would result in a reduction of CERs issued to that project; or (ii) if the plant whose production is being displaced is not a CDM project, it would no longer have an incentive to produce bio-oil, and would be likely to cease production soon after).



AM0057 / Version 03 Sectoral Scope: 04 and 13 EB 55

UNFCCC

In either case, if either of the following can be shown, then this type of leakage can be ignored:

- There is currently little or no bio-oil production in the country;
- It can be shown that over the three years prior to the beginning of each crediting period, there has been a year on year increase in bio-oil production.

If there is a reduction in the production of bio-oil in the country then the reduction in bio-oil production (but not more than the production of the plant) must be calculated as leakage, and emissions calculated on the assumption that this amount of bio-oil is landfilled.

For calculation of the leakage the first order decay model should be used as prescribed in the latest version of the "Tool to determine methane emissions avoided from disposal of waste at a solid waste disposal site".

Leakage from increased fossil fuel use due to the replacement of biomass fuel with fossil fuel $(L_{y, fossil})$

Another potential source of leakage for this project activity is an increase in emissions from fossil fuel combustion due to diversion of agricultural waste from other uses to the project plant as a result of the project activity. Changes in carbon pools in the LULUCF sector are expected to be insignificant since this methodology is limited to agricultural waste, as defined in the applicability conditions above.

Where the most likely baseline scenario is that the agricultural wastes are dumped or left to decay project participants shall demonstrate that the use of the agricultural wastes does not result in increased fossil fuel consumption elsewhere. For this purpose, project participants shall assess as part of the monitoring the supply situation for the types of agricultural waste used in the project plant. The following options may be used to demonstrate that the agricultural waste used in the plant did not increase fossil fuel consumption elsewhere:

- L₁ Demonstrate that there is an abundant surplus of the agricultural waste in the region of the project activity, which is not utilized. For this purpose, demonstrate that the quantity of available agricultural waste in the region is at least 25% larger than the quantity of agricultural waste that is utilized (e.g. for energy generation or as feedstock), including the project plant.
- L₂ Demonstrate that suppliers of the agricultural waste in the region of the project activity are not able to sell all of their agricultural waste. For this purpose, project participants shall demonstrate that the ultimate supplier of agricultural waste (who supplies the project) and a representative sample of agricultural waste suppliers in the region had a surplus of agricultural waste (e.g. at the end of the period during which the agricultural waste is sold), which they could not sell and which is not utilized.

Project participants shall clearly define the geographical boundary of the region and document it in the CDM-PDD. In defining the geographical boundary of the region, project participants should take the usual distances for agricultural waste transports into account, i.e. if agricultural waste is transported up to 50 km, the region may cover a radius of 50 km around the project activity. In any case, the region should cover a radius around the project activity of at least 20 km but not more than 200 km. Once defined, the region should not be changed during the crediting period(s).

Project participants shall apply a leakage penalty to the quantity of biomass, for which project participants cannot demonstrate with one of the approaches above that the use of the agricultural waste does not result





(13)

in leakage. The leakage penalty aims at adjusting emission reductions for leakage effects in a conservative manner, assuming that this quantity of biomass is substituted by the most carbon intensive fuel in the country/region.

If for a certain type of biomass *i* used in the project activity, leakage effects cannot be ruled out with one of the approaches above, leakage effects for the year *y* shall be calculated as follows:

$$L_{y}, fossil = EF_{CO2,CI} \cdot \sum_{j} BF_{j,y} \cdot NCV_{j}$$
(12)

Where:

- L_{y,fossil} = Are the leakage emissions from increased use of fossil fuels during the year y in tons of CO₂
 EF_{CO2,CI} = Is the CO₂ emission coefficient (per an energy unit) of the most carbon intensive fuel used in the country
 BF_{ix} = Is the quantity of agricultural waste type *j* used as feedstock in the project plant during the
- $BF_{j,y}$ = Is the quantity of agricultural waste type *j* used as feedstock in the project plant during the year *y* in a volume or mass unit
- J = Are the types of biomass for which leakage effects could not be ruled out with one of the approaches L_1 , L_2 above
- NCV_j = Is the net calorific value of the agricultural waste type *j* (per volume or mass)

In the case that negative overall emission reductions arise in a year through application of the leakage penalty, CERs are not issued to project participants for the year concerned and in subsequent years, until emission reductions from subsequent years have compensated the quantity of negative emission reductions from the year concerned. (For example: if negative emission reductions of 30 tCO₂e occur in the year t and positive emission reductions of 100 tCO₂e occur in the year t+1, only 70 CERs are issued for the year t+1.)

Leakage from the anaerobic breakdown of the bio-oil produced in the project activity $(L_{y,Me})$

Leakage can conceptually occur if the implementation of the project activity leads to a situation where the bio-oil produced in the bio-oil plant is disposed of in a way that leads to their anaerobic breakdown. If invoices are provided proving the sale of the bio-oil, this leakage can be omitted.

For amount of bio-oil produced for which no sale invoices can be provided leakage emissions should be accounted as per the "Tool to determine methane emissions avoided from disposal of waste at a solid waste disposal site", considering $W_{j,x}$ would be the amount of bio-oil from which no invoice has been presented.

Emission Reductions

Emission reductions are calculated as follows:

$ER_y = BE_y$	$P_{y} - PE_{y} - LE_{y}$
Where:	
ER_{y}	= Emission reductions during the year y (tCO ₂ /yr)
BE_{y}	= Baseline emissions during the year y (tCO ₂ /yr)
PE_{y}	= Project emissions during the year y (tCO ₂ /yr)
LEy	= Leakage emissions during the year y (tCO ₂ /yr)





Changes required for methodology implementation in 2nd and 3rd crediting periods

At the renewal of the crediting period, the procedure to update the data should follow the "Tool to determine methane emissions avoided from disposal of waste at a solid waste disposal site".

This revision is not necessary if the project proponent has developed specific values for the raw material used in the project.

Data and parameters not monitored

The data and parameters not monitored tables used in the "Tool to determine methane emissions avoided from disposal of waste at a solid waste disposal site", the "Tool to calculate project or leakage CO_2 emissions from fossil fuel combustion", the "Tool to calculate baseline, project and/or leakage emissions from electricity consumption" and the "Tool to determine project emissions from flaring gases containing methane", if applicable, should be applied.

Data / Parameter:	EF _{N2O}
Data unit:	kg N ₂ O/tonne of waste
Description:	Aggregate N ₂ O emission factor for agricultural waste combustion
Source of data:	2006 IPCC guidelines
Measurement	Tables 5.3 to 5.5 in chapter 5, volume 5 of IPCC 2006 guidelines should be used
procedures (if	
any):	
Any comment:	

Data / Parameter:	EF _{CH4}
Data unit:	kg CH ₄ /tonne of waste
Description:	Is the aggregate CH ₄ emission factor for waste combustion
Source of data:	2006 IPCC guidelines
Measurement	Tables 5.3 to 5.5 in chapter 5, volume 5 of IPCC 2006 guidelines should be used
procedures (if any):	
Any comment:	

Data / Parameter:	GWP _{CH4}
Data unit:	tCO ₂ e/tCH ₄
Description:	Global Warming Potential of methane valid for the commitment period
Source of data:	IPCC 1996
Measurement	21 for the first commitment period
procedures (if any):	
Any comment:	



UNFCCC

AM0057 / Version 03 Sectoral Scope: 04 and 13 EB 55

Data / Parameter:	GWP _{N2O}
Data unit:	tCO ₂ e/tN ₂ O
Description:	Global Warming Potential of nitrous oxide valid for the commitment period
Source of data:	IPCC 1996
Measurement	310 for the first commitment period
procedures (if any):	
Any comment:	

III. MONITORING METHODOLOGY

Monitoring procedures

Monitoring involves an annual assessment of the conditions at the solid waste disposal site (SWDS) where the waste would in the absence of the project activity be dumped.

The monitoring will also include measuring the amounts of raw material used as feedstock under the project activity. Where relevant, the energy produced on site and the amount of agricultural waste utilised as fuel should be monitored.

Describe and specify in the CDM-PDD all monitoring procedures, including the type of measurement instrumentation used, the responsibilities for monitoring and QA/QC procedures that will be applied. Where the methodology provides different options (e.g. use of default values or on-site measurements), specify which option will be used. Meters should be installed, maintained and calibrated according to equipment manufacturer instructions and be in line with national standards, or, if these are not available, international standards (e.g. IEC, ISO).

All data collected as part of monitoring should be archived electronically and be kept at least for 2 years after the end of the last crediting period. 100% of the data should be monitored if not indicated differently in the comments in the tables below.

Data / Parameter:	MB _v
Data unit:	tCO ₂ e
Description:	Methane produced in the landfill in the absence of the project activity in year y
Source of data:	Calculated as per the "Tool to determine methane emissions avoided from disposal
	of waste at a solid waste disposal site"
Measurement	As per the "Tool to determine methane emissions avoided from disposal of waste at
procedures (if	a solid waste disposal site"
any):	
Monitoring	As per the "Tool to determine methane emissions avoided from disposal of waste at
frequency:	a solid waste disposal site"
QA/QC	As per the "Tool to determine methane emissions avoided from disposal of waste at
procedures:	a solid waste disposal site"
Any comment:	-

Data and parameters monitored





Data / Parameter:	$PE_{FC,j,y}$
Data unit:	tCO ₂
Description:	Project emissions from fossil fuel combustion in process <i>j</i> during the year <i>y</i>
Source of data:	Calculated as per the "Tool to calculate project or leakage CO ₂ emissions from fossil fuel combustion"
Measurement procedures (if any):	As per the "Tool to calculate project or leakage CO ₂ emissions from fossil fuel combustion"
Monitoring frequency:	As per the "Tool to calculate project or leakage CO ₂ emissions from fossil fuel combustion"
QA/QC procedures:	As per the "Tool to calculate project or leakage CO ₂ emissions from fossil fuel combustion".
Any comment:	-

Data / Parameter:	PE _{EC,y}
Data unit:	tCO ₂
Description:	Project emissions from electricity consumption by the project activity during the
	year y
Source of data:	Calculated as per the "Tool to calculate baseline, project and/or leakage emissions
	from electricity consumption"
Measurement	As per the "Tool to calculate baseline, project and/or leakage emissions from
procedures (if	electricity consumption"
any):	
Monitoring	As per the "Tool to calculate baseline, project and/or leakage emissions from
frequency:	electricity consumption"
QA/QC	As per the "Tool to calculate baseline, project and/or leakage emissions from
procedures:	electricity consumption"
Any comment:	-

Data / Parameter:	N _{AW,y}
Data unit:	-
Description:	Number of round trips (from and to) truck(s) made for the delivery of agricultural waste during the year <i>y</i>
Source of data:	On-site measurements
Measurement	-
procedures (if	
any):	
Monitoring	Continuously
frequency:	
QA/QC	Check consistency of the number of round trips of truck with the quantity of
procedures:	agricultural waste used in pulp and paper, card board or fibre board production
Any comment:	Project participants have to monitor either this parameter or the average truck load
	TLy



UNFCCC

Data / Parameter:	TL _{AW,y}
Data unit:	Tons or litre
Description:	Average truck load of the trucks used
Source of data:	On-site measurements
Measurement	Determined by averaging the weights of each truck carrying agricultural waste to
procedures (if	the project plant
any):	
Monitoring	Continuously, aggregated annually
frequency:	
QA/QC	-
procedures:	
Any comment:	Project participants have to monitor either the number of truck trips Ny or this
	parameter

Data / Parameter:	$AVD_{AW,y}$
Data unit:	Km
Description:	Average round trip distance (from and to) between the agricultural waste supply
	sites and the site of the project plant during the year y
Source of data:	Records by project participants on the origin of the agricultural waste
Measurement	-
procedures (if	
any):	
Monitoring	Continuous, aggregated annually
frequency:	
QA/QC	Check consistency of distance records provided by the truckers by comparing
procedures:	recorded distances with other information from other sources (e.g. maps)
Any comment:	If agricultural waste is supplied from different sites, this parameter should
	correspond to the mean value of km travelled by trucks that supply the agricultural
	waste to the plant

Data / Parameter:	FC _{TR,i,y}
Data unit:	Mass or volume unit
Description:	Fuel consumption of fuel type <i>i</i> in trucks for transportation of agricultural waste
	during the year y
Source of data:	Fuel purchase receipts or fuel consumptions meters in the trucks
Measurement	-
procedures (if	
any):	
Monitoring	Continuously, aggregated annually
frequency:	
QA/QC	Crosschecked the resulting CO ₂ emissions for plausibility with a simple calculation
procedures:	based on the distance approach (Option 1)
Any comment:	This parameter only needs to be monitored if Option 2 is chosen to estimate CO_2
	emissions from transportation





CDM – Executive Board

Data / Parameter:	EF _{km,CO2,y}
Data unit:	tCO ₂ /km
Description:	Average CO_2 emission factor per km for the trucks during the year y
Source of data:	Conduct sample measurements of the fuel type, fuel consumption and distance
	travelled for all truck types. Calculate CO ₂ emissions from fuel consumption by
	multiplying with appropriate net calorific values and CO ₂ emission factors. For net
	calorific values and CO ₂ emission factors, use reliable national default values or, if
	not available, (country-specific) IPCC default values. Alternatively, choose
	emission factors applicable for the truck types used from the literature in a
	conservative manner (i.e. the higher end within a plausible range)
Measurement	-
procedures (if	
any):	
Monitoring	At least annually
frequency:	
QA/QC	Crosscheck measurement results with emission factors referred to in the literature
procedures:	
Any comment:	-

Data / Parameter:	NCVi
Data unit:	MJ/mass or volume units of fuel
Description:	Net calorific value of fuel
Source of data:	The source of data should be the following, in order of preference: project specific data, country specific data or IPCC default values. As per guidance from the Board, IPCC default values should be used only when country or project specific data are not available or difficult to obtain
Measurement procedures (if any):	-
Monitoring frequency:	Annually or <i>ex ante</i>
QA/QC procedures:	-
Any comment:	-

Data / Parameter:	EF _{CO2,FF,i}
Data unit:	tCO ₂ /MJ
Description:	CO_2 emission factor for fossil fuel type <i>i</i>
Source of data:	The source of data should be the following, in order of preference: project specific data, country specific data or IPCC default values. As per guidance from the Board, IPCC default values should be used only when country or project specific data are not available or difficult to obtain
Measurement procedures (if any):	-



UNFCCC

Monitoring	Annually or <i>ex ante</i>
frequency:	
QA/QC	-
procedures:	
Any comment:	-

Data / Parameter:	N _{SWTR,y}
Data unit:	-
Description:	Number of round trips (from and to) truck(s) made for the delivery of
	manufacturing waste to the dump sites during the year y
Source of data:	On-site measurements
Measurement	-
procedures (if	
any):	
Monitoring	Continuously
frequency:	
QA/QC	Check consistency of the number of round trips of truck with the quantity of
procedures:	manufacturing waste produced
Any comment:	Project participants have to monitor either this parameter or the average truck load
	TLwaste,y

Data /	AVD _{SWTR,y}
Parameter:	
Data unit:	Km
Description:	Average round trip distance (from and to) between the site of the project activity and the disposal sites during the year <i>y</i>
Source of data:	Records by project participants on the destination for manufacturing waste
Measurement procedures (if	Record of distance travelled kept by truck company
any):	
Monitoring	Continuous, aggregated annually
frequency:	
QA/QC	Check consistency of distance records provided by the truckers by comparing
procedures:	recorded distances with other information from other sources (e.g. maps)
Any comment:	If manufacturing waste is distributed to different sites, this parameter should correspond to the mean number of km travelled by trucks that distribute the waste

Data / parameter:	SW _{k,y}
Data unit:	Tons
Description:	Quantity of solid waste type k produced during the project activity during the year y
Source of data:	Project specific measurements
Measurement	Measure the weight of the ash from the combusted char
procedures (if	
any):	



UNFCCC

Monitoring	Aggregated monthly, calculated annually
frequency: QA/QC	Checked against data on average truck load and number of trips
procedures:	
Any comment:	

Data / parameter:	TL _{SWTR,y}
Data unit:	Tons or litres
Description:	Average truck load of the trucks used to carry the solid waste
Source of data:	On-site measurements
Measurement	Determined by averaging the weights of each truck carrying manufacturing waste to
procedures (if	the disposal sites
any):	
Monitoring	Continuously, aggregated annually
frequency:	
QA/QC	-
procedures:	
Any comment:	Project participants have to monitor either the number of truck trips N _{SWTR,y} or this
	parameter

Data / parameter:	FC _{SWTR,i,y}
Data unit:	Mass or volume unit
Description:	Fuel consumption of fuel type <i>i</i> in trucks for transportation of solid waste during the
	year y
Source of data:	Actual project data
Measurement	
procedures (if	
any):	
Monitoring	Continuously, aggregated annually
frequency:	
QA/QC	-
procedures:	
Any comment:	-



UNFCCC

Data / parameter:	SG _{,y}
Data unit:	m ³ /year
Description:	The total volume of off-gas produced in pyrolysis
Source of data:	Actual project data.
Measurement	Measured with a continuous flow meter
procedures (if any):	
Monitoring	Continuously, aggregated annually
frequency:	
QA/QC procedures:	-
Any comment:	-

Data / parameter:	MC _{CH4,y}
Data unit:	Fraction
Description:	Monitored content of methane in the off-gas from pyrolysis
Source of data:	Measurements of off-gas
Measurement	A gas analyser should be used to analyse the methane content of the off-gas in
procedures (if any):	different phases of the bio-oil production plant's operations
Monitoring	At least quarterly
frequency:	
QA/QC procedures:	Maintenance and calibration of equipment will be carried out according to
	internationally recognised procedures. Where laboratory work is outsourced, one
	which follows rigorous standards shall be selected
Any comment:	More frequent sampling is encouraged

Data / parameter:	MC _{N2O,y}
Data unit:	Fraction
Description:	Monitored content of nitrous oxide in the off-gas from pyrolysis
Source of data:	Measurements of off-gas
Measurement	A gas analyser should be used to analyse the nitrous oxide content of the off-gas in
procedures (if any):	different phases of the bio-oil production plant's operations
Monitoring	At least quarterly
frequency:	
QA/QC procedures:	Maintenance and calibration of equipment will be carried out according to
	internationally recognised procedures. Where laboratory work is outsourced, one
	which follows rigorous standards shall be selected
Any comment:	More frequent sampling is encouraged



UNFCCC

Data / Parameter:	-
Data unit:	Tons
Description:	Quantity of pulp and paper, card board or fibre board collected and recycled in the
	country and quantity of bio-oil production in the country
Source of data:	Authoritative market survey
Measurement	N/A
procedures (if any):	
Monitoring	Annually, using the most updated information available
frequency:	
QA/QC procedures:	Compare with data from the previous year and ascertain that the methodology and
	data are comparable
Any comment:	Use for evaluation of possible leakage from disposition of recycled paper or oil that
	is being replaced (L _{y, disp})

Data / Parameter:	$BF_{PJ,k,y}$	
Data unit:	Tons	
Description:	Quantity of agricultural waste type k used for paper production as a result of the project activity during the year y . For the purpose of determining $PE_{CO2,TR,y}$ this should include all agricultural waste (including those for the purpose of energy production).	
Source of data:	Measurements by project participants	
Measurement	The agricultural waste going into the pulp and paper, card board or fibre board	
procedures (if any):	production plant	
Monitoring frequency:	Continuously, aggregated at least annually	
QA/QC procedures:	The weighing equipment will be calibrated according to procedures to be established in operations manual for the plant. Measurements using mass meters at the plant site should be verified with an annual mass balance of the pulp and paper, card board or fibre board production plant that is based on purchased quantity and stock changes	
Any comment:	-	

Data / Parameter:	-	
Data unit:	Tons	
Description:	Quantity of agricultural waste of type k that are utilized (used for energy generation or as feedstock) in the defined geographical region	
Source of data:	Survey or statistics	
Measurement	-	
procedures (if any):		
Monitoring	Annually	
frequency:		
QA/QC procedures:	Compare with data from the previous year and ascertain that the methodology and	
	data are comparable	
Any comment:	Monitoring of this parameter is applicable for approach L ₁ used to rule out leakage	



UNFCCC

Data / Parameter:	-		
Data unit:	Tons		
Description:	Quantity of available agricultural waste type k in the region		
Source of data:	Survey or statistics		
Measurement	-		
procedures (if any):			
Monitoring	Annually		
frequency:			
QA/QC procedures:	Compare with data from the previous year and ascertain that the methodology and		
	data are comparable		
Any comment:	Monitoring of this parameter is applicable for approach L ₁ used to rule out leakage		

Data / Parameter:	-	
Data unit:		
Description:	Availability of a surplus of agricultural residue type k (which can not be sold or utilized) at the ultimate supplier to the project and a representative sample of other suppliers in the defined geographical region	
Source of data:	Surveys	
Measurement	-	
procedures (if any):		
Monitoring	Annually	
frequency:		
QA/QC procedures:	Compare with data from the previous year and ascertain that the methodology and	
	data are comparable	
Any comment:	Monitoring of this parameter is applicable if approach L ₂ used to rule out leakage	

Data / Parameter:	NCVi	
Data unit:	GJ/ton of dry matter or GJ/liter	
Description:	Net calorific value of agricultural waste type <i>j</i>	
Source of data:	Measurements	
Measurement procedures (if any):	Measurements shall be carried out at reputed laboratories and according to relevant international standards. Measure the NCV based on dry agricultural.	
Monitoring frequency:	At least every six months, taking at least three samples for each measurement.	
QA/QC procedures:	Check the consistency of the measurements by comparing the measurement results with measurements from previous years, relevant data sources (e.g. values in the literature, values used in the national GHG inventory) and default values by the IPCC. If the measurement results differ significantly from previous measurements or other relevant data sources, conduct additional measurements. Ensure that the NCV is determined on the basis of dry agricultural	
Any comment:	-	





AM0057 / Version 03 Sectoral Scope: 04 and 13 EB 55

CDM – Executive Board

Data / Parameter:	EF _{CO2,CI}	
Data unit:	tCO ₂ /GJ	
Description:	CO ₂ emission factor of the most carbon intensive fuel used in the country	
Source of data:	Identify the most carbon intensive fuel type from the national communication, other literature sources (e.g. IEA). Possibly consult with the national agency responsible for the national communication/GHG inventory. If available, use national default values for the CO_2 emission factor. Otherwise, IPCC default values may be used	
Measurement	-	
procedures (if any):		
Monitoring	Annually	
frequency:		
QA/QC procedures:	-	
Any comment:	-	

Data / Parameter:	BF _{iv}	
Data unit:	Volume or mass unit	
Description:	Quantity of agricultural waste type j used as feedstock in the project plant during the year y	
Source of data:	The weighing equipment will be calibrated according to procedures to be established in operations manual for the plant. Measurements using mass meters at the plant site should be verified with an annual mass balance of the pulp and paper, card board or fibre board production plant that is based on purchased quantity and stock changes	
Measurement procedures (if any):	-	
Monitoring frequency:	Continuously, aggregated at least annually	
QA/QC procedures:	-	
Any comment:	<i>j</i> are the types of agricultural wastes for which leakage effects could not be ruled out with one of the approaches L_1 , L_2	

Data / Parameter:	Moisture content of the biomass residues		
Data unit:	Water content		
Description:	oisture content of each biomass residue type k		
Source of data:	Dn-site measurements		
Measurement	-		
procedures (if any):			
Monitoring	Continuously, mean values calculated at least annually The moisture content should		
frequency:	be monitored for each batch of biomass of homogeneous quality. The weighted		
	average should be calculated for each monitoring period and used in the		
	calculations		
QA/QC procedures:	-		
Any comment:	In case of dry biomass, monitoring of this parameter is not necessary		





AM0057 / Version 03 Sectoral Scope: 04 and 13 EB 55

Data / Parameter:	Amount of bio-oil sold in the crediting year	
Data unit:	Tons	
Description:	Project Proponents shall monitor the amount of the bio-oil sold for use outside of	
	the project boundary	
Source of data:	Project Site	
Measurement	Sale invoices of the bio-oil should be kept at the project site. They should contain	
procedures (if any):		
	purpose of bio-oil. A list of customers and delivered bio-oil amount should be kept	
	at the project site	
Monitoring	Weekly	
frequency:		
QA/QC procedures:	-	
Any comment:	This parameter is monitored for the purpose of estimating the leakage emissions for	
	the quantity of bio-oil which is produced but not sold in a particular crediting year.	
	It is assumed that this quantity is landfilled and therefore landfill related emissions	
	are estimated	

- - - -

History of the document

Version	Date	Nature of revision(s)
03	EB 55, Annex # 30 July 2010	 To clarify that the methodology can be used for card board and fibre board production; To clarify that the moisture content of biomass residues should be monitored for each batch of biomass of homogeneous quality and that the weighted average should be calculated for each monitoring period and used in the calculations.
02.2	EB 41, Paragraph 26(g) 02 August 2008	 The title of the "Tool to determine methane emissions avoided from dumping waste at a solid waste disposal site" changes to "Tool to determine methane emissions avoided from disposal of waste at a solid waste disposal site". Editorial changes to correct errors in the parameters to be monitored in the leakage section and the references to the leakage options in the methodology.
02.1	EB 39, Paragraph 22 16 May 2008	"Tool to calculate baseline, project and/or leakage emissions from electricity consumption" replaces the withdrawn "Tool to calculate project emissions from electricity consumption".
02	EB 36, Annex 7 30 November 2007	Expansion of methodology to cases where agricultural residues are used for bio-oil production.
01	EB 33, Annex 3 27 July 2007	Initial adoption.
Document	Class: Regulatory : Type: Standard Function: Methodology	