CDM – Executive Board

EB 53 Report Annex # Page 1

UNFCCC

Methodological Tool

"Draft revision to the tool to calculate the emission factor for an electricity system"

(Version <mark>03</mark>)

I. DEFINITIONS, SCOPE, APPLICABILITY AND PARAMETERS

Definitions

For the purpose of this tool, the following definitions apply:

Power plant/unit. A power plant/unit is a facility that generates electric power. Several power units at one site comprise one power plant, whereby a power unit is characterized by the fact that it can operate independently of the other power units at the same site. Where several identical power units (i.e. with the same capacity, age and efficiency) are installed at one site, they may be considered as one single power unit.

Grid power plant/unit. Power plant/unit that supplies electricity to the electricity grid and, if applicable, to specific consumers.

Off-grid power plant/unit. Power plant/unit that supplies electricity to specific consumers through a dedicated **distribution** network which is not used by any other power plants. For a power plant to be categorized as off-grid, the following conditions need be fulfilled:

- (i) A grid (or grids) capable of supplying power to the specific consumer(s) to which the off-grid facility is connected must exist;
- (ii) The off-grid facility is not connected to the grid(s) and cannot supply power to the grid(s), but only to the consumer(s) to which it is connected;
- (iii) Under normal conditions, the consumer(s) are supplied their power requirements from the grid only, i.e. the off-grid plant(s) which are connected to the consumer(s) are standby onsite facility(ies) that are only used when power supply from the grid fails (or in many cases, when the quality of power supply to the end-user is below acceptable quality);
- (iv) To ensure a sound shift from the grid supply to the off-grid supply the consumer have in place a change-over-switch system (which may be manual or automatic).

Net electricity generation refers to the difference between the total quantity of electricity generated by the power plant/unit and the auxiliary electricity consumption (also known as parasitic load) of the power plant/unit (e.g. for pumps, fans, controlling, etc).

Grid/project electricity system is defined by the spatial extent of the power plants that are physically connected through transmission and distribution lines to the project activity (e.g. the renewable power plant location or the consumers where electricity is being saved) and that can be dispatched without significant transmission constraints.

UNFCCC/CCNUCC



UNFCC

Connected electricity system is an electricity system that is connected by transmission lines to the project electricity system. Power plants within the connected electricity system can be dispatched without significant transmission constraints but transmission to the project electricity system has significant transmission constraint.

Scope and applicability

This methodological tool determines the CO₂ emission factor for the displacement of electricity generated by power plants in an electricity system, by calculating the "combined margin" emission factor (CM) of the electricity system. The CM is the result of a weighted average of two emission factors pertaining to the electricity system: the "operating margin" (OM) and the "build margin" (BM). The operating margin is the emission factor that refers to the group of existing power plants whose current electricity generation would be affected by the proposed CDM project activity. The build margin is the emission factor that refers to the group of prospective power plants whose construction and future operation would be affected by the proposed CDM project activity.

This tool may be applied to estimate the OM, BM and/or CM when calculating baseline emissions for a project activity that substitutes grid electricity, i.e. where a project activity supplies electricity to a grid or a project activity that results in savings of electricity that would have been provided by the grid (e.g. demand-side energy efficiency projects).

Under this tool, the emission factor for the project electricity system can be calculated either for grid power plants only or, as an option, can include off-grid power plants. In the latter case, the conditions specified in "Annex 2 - Procedures related to off-grid power generation" should be met. Namely, the total capacity of off-grid power plants (in MW) should be at least 10% of the total capacity of grid power plants in the electricity system; or the total power generation by off-grid power plants (in MWh) should be at least 10% of the total power generation by grid power plants in the electricity system; and that factors which negatively affect the reliability and stability of the grid is primarily due to constraints in generation and not to other aspects such as transmission capacity.

Note that this tool is also referred to in the "Tool to calculate project emissions from electricity consumption" for the purpose of calculating project and leakage emissions in case where a project activity consumes electricity from the grid or results in increase of consumption of electricity from the grid outside the project boundary.

Parameters

Parameter	SI Unit	Description
EF _{grid,CM,y}	tCO ₂ /MWh	Combined margin CO ₂ emission factor for the project electricity system
		in year y
EF _{grid,BM,y}	tCO ₂ /MWh	Build margin CO ₂ emission factor for the project electricity system in
		year y
EF _{grid,OM,y}	tCO ₂ /MWh	Operating margin CO ₂ emission factor for the project electricity system
		in year y

This tool provides procedures to determine the following parameters:

No methodology-specific parameters are required.

CDM – Executive Board

UNFECE

II. BASELINE METHODOLOGY PROCEDURE

Project participants shall apply the following six steps:

- STEP 1. Identify the relevant electricity systems.
- STEP 2. Choose whether to include off-grid power plants in the project electricity system (optional).
- STEP 3. Select a method to determine the operating margin (OM).
- STEP 4. Calculate the operating margin emission factor according to the selected method.
- STEP 5. Identify the group of power units to be included in the build margin (BM).
- STEP 6. Calculate the build margin emission factor.
- STEP 7. Calculate the combined margin (CM) emissions factor.

Step 1: Identify the relevant electricity systems

For determining the electricity emission factors, a **project electricity system** is defined by the spatial extent of the power plants that are physically connected through transmission and distribution lines to the project activity (e.g. the renewable power plant location or the consumers where electricity is being saved) and that can be dispatched without significant transmission constraints.

Similarly, a **connected electricity system**, e.g. national or international, is defined as an electricity system that is connected by transmission lines to the project electricity system. Power plants within the connected electricity system can be dispatched without significant transmission constraints but transmission to the project electricity system has significant transmission constraint.

If the DNA of the host country has published a delineation of the project electricity system and connected electricity systems, these delineations should be used. If this information is not available, project participants should define the project electricity system and any connected electricity system, and justify and document their assumptions in the CDM-PDD. The following criteria can be used to determine the existence of significant transmission constraints:¹

- In case of electricity systems with spot markets for electricity: there are differences in electricity prices (without transmission and distribution costs) of more than 5 percent between the systems during 60 percent or more of the hours of the year;
- The transmission line is operated at 90% or more of its rated capacity during 90% percent or more of the hours of the year.

Where the application of these criteria does not result in a clear grid boundary, use a regional grid definition in the case of large countries with layered dispatch systems (e.g. provincial/regional/national). A provincial grid definition may indeed in many cases be too narrow given significant electricity trade among provinces that might be affected, directly or indirectly, by a CDM project activity. In other countries, the national (or other largest) grid definition should be used by default. Document the

¹ Project participants may propose other criteria or submit proposals for revision of these criteria for consideration by the CDM Executive Board.

UNFCCC/CCNUCC



UNFCCC

geographical extent of the project electricity system transparently and identify all grid power plants/units connected to the system.

Electricity transfers from connected electricity systems to the project electricity system are defined as **electricity imports** and electricity transfers to connected electricity systems are defined as **electricity exports**.

For the purpose of determining the build margin emission factor, the spatial extent is limited to the project electricity system, except where recent or likely future additions to transmission capacity enable significant increases in imported electricity. In such cases, the transmission capacity may be considered a build margin source.

For the purpose of determining the operating margin emission factor, use one of the following options to determine the CO_2 emission factor(s) for net electricity imports from a connected electricity system within the same host country(ies):

- (a) 0 tCO₂/MWh; or
- (b) The weighted average operating margin (OM) emission rate of the exporting grid, determined as described in Step 4 (d) below; or
- (c) The simple operating margin emission rate of the exporting grid, determined as described in Step 4 (a), if the conditions for this method, as described in Step 3 below, apply to the exporting grid; or
- (d) The simple adjusted operating margin emission rate of the exporting grid, determined as described in Step 4 (b) below.

For imports from connected electricity systems located in another host country(ies), the emission factor is 0 tons CO_2 per MWh.

Electricity exports should <u>not</u> be subtracted from electricity generation data used for calculating and monitoring the electricity emission factors.

Step 2: Choose whether to include off-grid power plants in the project electricity system (optional)

Project participants may choose between the following two options to calculate the operating margin and build margin emission factor:

Option I: Only grid power plants are included in the calculation.

Option II: Both grid power plants and off-grid power plants are included in the calculation.

Option I corresponds to the procedure contained in earlier versions of this tool. Option II allows the inclusion of off-grid power generation in the grid emission factor. Option II aims to reflect that in some countries off-grid power generation is significant and can partially be displaced by CDM project activities, e.g. if off-grid power plants are operated due to an unreliable and unstable electricity grid. Option II requires collecting data on off-grid power generation as per Annex 2 and can only be used if the conditions outlined therein are met. Option II may be chosen only for the operating margin emission



Annex # Page 5

UNFCC

factor or for both the build margin and the operating margin emission factor but not only for the build margin emission factor.

If Option II is chosen, off-grid power plants should be classified as per the guidance in Annex 2 in different classes of off-grid power plants. Each off-grid power plant class should be considered as one power plant j, k, m or n in the following steps, as applicable.

Step 3: Select a method to determine the operating margin (OM)

The calculation of the operating margin emission factor $(EF_{grid,OM,y})$ is based on one of the following methods:

- (a) Simple OM; or
- (b) Simple adjusted OM; or
- (c) Dispatch data analysis OM; or
- (d) Average OM.

Each method is described under Step 4.

Dispatch data analysis OM (Option c) shall be used if (1) the data required to apply this option is publicly available and (2) off-grid power plants are not included in the project electricity system as per Step 2 above. For the dispatch data analysis OM, the emission factor shall be determined for the year in which the project activity displaces grid electricity and updated annually during monitoring.

In case the grid emission factor is used to calculate project emissions or leakage, any of the four options could be used, provided that the conditions specified below are fulfilled for the selected option.

The simple OM method (option a) can only be used if low-cost/must-run resources² constitute less than 50% of total grid generation in: (1) average of the five most recent years, or (2) based on long-term averages for hydroelectricity production.

The dispatch data analysis (Option d) cannot be used if off-grid power plants are included in the project electricity system as per Step 2 above.

For the simple OM, the simple adjusted OM and the average OM, the emissions factor can be calculated using either of the two following data vintages:

• *Ex ante* option: If the *ex ante* option is chosen, the emission factor is determined once at the validation stage, thus no monitoring and recalculation of the emissions factor during the crediting period is required. For grid power plants, use a 3-year generation-weighted average, based on the most recent data available at the time of submission of the CDM-PDD to the DOE for validation.

² Low-cost/must-run resources are defined as power plants with low marginal generation costs or power plants that are dispatched independently of the daily or seasonal load of the grid. They typically include hydro, geothermal, wind, low-cost biomass, nuclear and solar generation. If coal is obviously used as must-run, it should also be included in this list, i.e. excluded from the set of plants.

UNFCCC/CCNUCC



UNFCCC

For off-grid power plants, use a single calendar year within the 5 most recent calendar years prior to the time of submission of the CDM-PDD for validation.

• *Ex post* option: If the *ex post* option is chosen, the emission factor is determined for the year in which the project activity displaces grid electricity, requiring the emissions factor to be updated annually during monitoring. If the data required to calculate the emission factor for year y is usually only available later than six months after the end of year y, alternatively the emission factor of the previous year y-1 may be used. If the data is usually only available 18 months after the end of year y, the emission factor of the year proceeding the previous year y-2 may be used. The same data vintage (y, y-1 or y-2) should be used throughout all crediting periods.

For the dispatch data analysis OM, use the year in which the project activity displaces grid electricity and update the emission factor annually during monitoring.

The data vintage chosen should be documented in the CDM-PDD and not be changed during the crediting periods.

Power plants registered as CDM project activities should be included in the sample group that is used to calculate the operating margin if the criteria for including the power source in the sample group apply.

Step 4: Calculate the operating margin emission factor according to the selected method

(a) Simple OM

The simple OM emission factor is calculated as the generation-weighted average CO_2 emissions per unit net electricity generation (t CO_2/MWh) of all generating power plants serving the system, not including low-cost/must-run power plants/units.

The simple OM may be calculated:

Option A: Based on the net electricity generation and a CO₂ emission factor of each power unit;³ or

Option B: Based on the total net electricity generation of all power plants serving the system and the fuel types and total fuel consumption of the project electricity system.

Option B can only be used if:

- (a) The necessary data for Option A is not available; and
- (b) Only nuclear and renewable power generation are considered as low-cost/must-run power sources and the quantity of electricity supplied to the grid by these sources is known; and
- (c) Off-grid power plants are not included in the calculation (i.e., if Option I has been chosen in Step 2).

³ Power units should be considered if some of the power units at the site of the power plant are low-cost/must-run units and some are not. Power plants can be considered if *all* power units at the site of the power plant belong to the group of low-cost/must-run units or if *all* power units at the site of the power plant do *not* belong to the group of low-cost/must-run units.

CDM – Executive Board

EB 53

Option A - Calculation based on average efficiency and electricity generation of each plant

Under this option, the simple OM emission factor is calculated based on the net electricity generation of each power unit and an emission factor for each power unit, as follows:

$$EF_{grid,OMsimple,y} = \frac{\sum_{m}^{m} EG_{m,y} \cdot EF_{EL,m,y}}{\sum_{m}^{m} EG_{m,y}}$$
(1)

Where:

White C.	
$\mathrm{EF}_{\mathrm{grid},\mathrm{OMsimple},\mathrm{y}}$	= Simple operating margin CO_2 emission factor in year y (t CO_2 /MWh)
EG _{m,y}	= Net quantity of electricity generated and delivered to the grid by power unit m in year y
	(MWh)
$EF_{EL,m,y}$	= CO_2 emission factor of power unit <i>m</i> in year <i>y</i> (t CO_2 /MWh)
m	= All power units serving the grid in year y except low-cost / must-run power units
у	= The relevant year as per the data vintage chosen in Step 3

Determination of $EF_{EL,m,y}$

The emission factor of each power unit *m* should be determined as follows:

• **Option A1.** If for a power unit *m* data on fuel consumption and electricity generation is available, the emission factor $(EF_{EL,my})$ should be determined as follows:

$$EF_{EL,m,y} = \frac{\sum_{i} FC_{i,m,y} \cdot NCV_{i,y} \cdot EF_{CO2,i,y}}{EG_{m,y}}$$
(2)

Where:

$\mathrm{EF}_{\mathrm{EL},\mathrm{m},\mathrm{y}}$	= CO_2 emission factor of power unit <i>m</i> in year <i>y</i> (t CO_2/MWh)
FC _{i,m,y}	= Amount of fossil fuel type <i>i</i> consumed by power unit <i>m</i> in year <i>y</i> (Mass or volume unit)
NCV _{i,y}	= Net calorific value (energy content) of fossil fuel type <i>i</i> in year <i>y</i> (GJ/mass or volume unit)
$EF_{CO2,i,y}$	= CO_2 emission factor of fossil fuel type <i>i</i> in year <i>y</i> (t CO_2/GJ)
EG _{m,y}	Net quantity of electricity generated and delivered to the grid by power unit m in year y (MWh)
m	= All power units serving the grid in year <i>y</i> except low-cost/must-run power units
i	= All fossil fuel types combusted in power unit <i>m</i> in year <i>y</i>
у	= The relevant year as per the data vintage chosen in Step 3

• **Option A2.** If for a power unit *m* only data on electricity generation and the fuel types used is available, the emission factor should be determined based on the CO₂ emission factor of the fuel type used and the efficiency of the power unit, as follows:

 $EF_{\text{EL},m,y} = \frac{EF_{\text{CO2},m,i,y} \cdot 3.6}{\eta_{m,y}}$

71.

Where:	
EF _{EL,m,y}	= CO_2 emission factor of power unit <i>m</i> in year <i>y</i> (tCO ₂ /MWh)
EF _{CO2,m,i,y}	= Average CO ₂ emission factor of fuel type <i>i</i> used in power unit <i>m</i> in year <i>y</i> (tCO_2/GJ)
$\eta_{m,y}$	= Average net energy conversion efficiency of power unit m in year y (ratio)
m	= All power units serving the grid in year y except low-cost/must-run power units
у	= The relevant year as per the data vintage chosen in Step 3

Where several fuel types are used in the power unit, use the fuel type with the lowest CO_2 emission factor for $EF_{CO2,m,i,y}$.

• **Option A3.** If for a power unit *m* only data on electricity generation is available, an emission factor of $0 \text{ tCO}_2/\text{MWh}$ can be assumed as a simple and conservative approach.

Determination of $EG_{m,y}$

For grid power plants, $EG_{m,v}$ should be determined as per the provisions in the monitoring tables.

For off-grid power plants, EG_{m,v} can be determined using one of the following options:⁴

- **Option 1.** EG_{m,y} is determined based on (sampled) data on the electricity generation of off-grid power plants, as per the guidance in Annex 2.
- **Option 2.** $EG_{m,y}$ is determined based on (sampled) data on the quantity of fossil fuels combusted in the class of off-grid power plants *m*, as per the guidance in Annex 2, and the default efficiencies provided in Annex 1, as follows:

$$EG_{m,y} = \sum_{i} FC_{i,m,y} \times NCV_{i,y} \times \eta_{m,y}$$
(4)

Where:

Where.	
$EG_{m,y}$	= Net quantity of electricity generated and delivered to the grid by power
	unit <i>m</i> in year y (MWh)
$FC_{i,m,y}$	= Amount of fossil fuel type <i>i</i> consumed by power plants included in off-grid
	power plant class <i>m</i> in year <i>y</i> (mass or volume unit)
NCV _{i,y}	= Net calorific value (energy content) of fossil fuel type i in year y (GJ/mass
	or volume unit)

(3)

⁴ Note that different options can be applied to different classes of off-grid power plants; however, the same option should be applied to all (sampled) off-grid power plants within one class.

$\eta_{m,y}$	= Default net energy conversion efficiency of off-grid power plant class <i>m</i> in
	year y (ratio), as per the default values provided in Annex 1
m	= Off-grid power plant class considered as one power unit (as per the
	provisions in Annex 2 to this tool)
у	= The relevant year as per the data vintage chosen in Step 3
i	= Fossil fuel types used

• **Option 3.** EG_{m,y} is estimated based on the capacity of off-grid electricity generation in that class and a default plant load factor, as follows:

$$EG_{m,y} = CAP_m \times PLF_{default, off-grid, y} \times 8760$$
(5)

Where:

$EG_{m,y}$	Net quantity of electricity generated and delivered to the	grid by power unit m
	in year y (MWh)	
CAP _m	= Total capacity of off-grid power plants in included in off	-grid power plant
	class m (MW)	
PLF _{default,off-grid,y}	= Default plant load factor for off-grid generation in year y	(ratio)
m	= Off-grid power plant class considered as one power unit	(as per the provisions
	in Annex 2 to this tool)	
у	The relevant year as per the data vintage chosen in Step .	3

The default plant load factor for off-grid generation ($PLF_{default,off-grid,y}$) should be determined using one of the following two options:

- Use a conservative default value of 300 hours per year, assuming that the off-grid power plants would at least operate for one hour per day at six days at full capacity (i.e. PLF_{default,off-grid,y}=300/8760); or
- Calculate the default plant load factor based on the average grid availability and a default factor of 0.5, assuming that off-grid power plants are operated at full load during approximately half of the time that the grid is not available, as follows:

$$PLF_{default,off-grid,y} = 8760 \times (1 - \frac{T_{grid,y}}{8760}) \times 0.5$$
(6)

Where:

 $PLF_{default,off-grid,y} = Default plant load factor for off-grid generation in year y (ratio)$ $T_{grid,y} = Average time the grid was available to final electricity consumers in year y (hours)$

Option B - Calculation based on total fuel consumption and electricity generation of the system

Under this option, the simple OM emission factor is calculated based on the net electricity supplied to the grid by all power plants serving the system, not including low-cost/must-run power plants/units, and based on the fuel type(s) and total fuel consumption of the project electricity system, as follows:



$$EF_{grid,OMsimple,y} = \frac{\sum_{i} (FC_{i,y} \times NCV_{i,y} \times EF_{CO2,i,y})}{EG_{y}}$$

Where:

Where:	
$EF_{grid,OMsimple,y}$	= Simple operating margin CO_2 emission factor in year y (t CO_2 /MWh)
FC _{i,y}	= Amount of fossil fuel type <i>i</i> consumed in the project electricity system in year <i>y</i> (mass or volume unit)
NCV _{i,y}	 Net calorific value (energy content) of fossil fuel type <i>i</i> in year <i>y</i> (GJ/mass or volume unit)
EF _{CO2,i,y}	= CO_2 emission factor of fossil fuel type <i>i</i> in year y (tCO ₂ /GJ)
EGy	= Net electricity generated and delivered to the grid by all power sources serving the system, not including low-cost/must-run power plants/units, in year y (MWh)
i	= All fossil fuel types combusted in power sources in the project electricity system in
у	year yThe relevant year as per the data vintage chosen in Step 3

For this approach (simple OM) to calculate the operating margin, the subscript *m* refers to the power plants/units delivering electricity to the grid, not including low-cost/must-run power plants/units, and including electricity imports⁵ to the grid. Electricity imports should be treated as one power plant *m*.

(b) Simple adjusted OM


The simple adjusted OM emission factor $(EF_{grid,OM-adj,y})$ is a variation of the simple OM, where the power plants / units (including imports) are separated in low-cost/must-run power sources (*k*) and other power sources (*m*). As under Option A of the simple OM, it is calculated based on the net electricity generation of each power unit and an emission factor for each power unit, as follows:

$$EF_{grid,OM-adj,y} = \left(1 - \lambda_{y}\right) \cdot \frac{\sum_{m} EG_{m,y} \times EF_{EL,m,y}}{\sum_{m} EG_{m,y}} + \lambda_{y} \cdot \frac{\sum_{k} EG_{k,y} \times EF_{EL,k,y}}{\sum_{k} EG_{k,y}}$$
(8)

Where:

$EF_{grid,OM-adj,y}$	= Simple adjusted operating margin CO_2 emission factor in year y (t CO_2/MWh)
$\lambda_{ m y}$	= Factor expressing the percentage of time when low-cost/must-run power units are on
	the margin in year y
$EG_{m,y}$	= Net quantity of electricity generated and delivered to the grid by power unit m in year y
	(MWh)
$EG_{k,y}$	= Net quantity of electricity generated and delivered to the grid by power unit k in year y
-	(MWh)

⁵ As described above, an import from a connected electricity system should be considered as one power source.



EF _{EL,m,y}	= CO_2 emission factor of power unit <i>m</i> in year <i>y</i> (t CO_2/MWh)
$EF_{EL,k,y}$	= CO_2 emission factor of power unit k in year y (t CO_2 /MWh)
m	= All grid power units serving the grid in year y except low-cost/must-run power units
k	= All low-cost/must run grid power units serving the grid in year y
у	= The relevant year as per the data vintage chosen in Step 3

EB 53 Report Annex # Page 11

 $EF_{EL,m,y}$, $EF_{EL,k,y}$, $EG_{m,y}$ and $EG_{k,y}$ should be determined using the same procedures as those for the parameters $EF_{EL,m,y}$ and $EG_{m,y}$ in Option A of the simple OM method above.

If off-grid power plants are included in the operating margin emission factor, off-grid power plants should be treated as other power units m.

Net electricity imports must be considered low-cost/must-run units k.

The parameter λ_y is defined as follows:

$$\lambda_{y} (\%) = \frac{\text{Number of hours low - cost / must - run sources are on the margin in year y}}{8760 \text{ hours per year}}$$
(9)

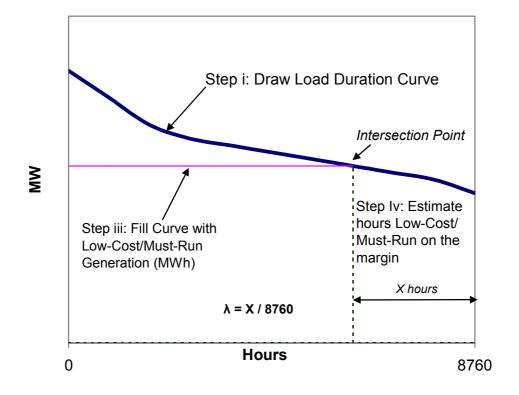
Lambda (λ_{γ}) should be calculated as follows (see figure below):

- Step (i) Plot a **load duration curve**. Collect chronological load data (typically in MW) for each hour of the year *y*, and sort the load data from the highest to the lowest MW level. Plot MW against 8760 hours in the year, in descending order.
- Step (ii) Collect power generation data from each power plant/unit. Calculate the total annual generation (in MWh) from low-cost/must-run power plants/units (i.e. $\sum_{k} EG_{k,y}$).
- Step (iii) Fill the load duration curve. Plot a horizontal line across the load duration curve such that the area under the curve (MW times hours) equals the total generation (in MWh) from low-cost/must-run power plants/units (i.e. $\sum_{k} EG_{k,v}$).
- Step (iv) Determine the "Number of hours for which low-cost/must-run sources are on the margin in year y". First, locate the intersection of the horizontal line plotted in Step (iii) and the load duration curve plotted in Step (i). The number of hours (out of the total of 8760 hours) to the right of the intersection is the number of hours for which low-cost/must-run sources are on the margin. If the lines do not intersect, then one may conclude that low-cost/must-run sources do not appear on the margin and λ_{y} is equal to zero.

In determining λ_v only grid power units (and no off-grid power plants) should be considered.



EB 53 Report Annex # Page 12



Note: Step (ii) is not shown in the figure; it deals with organizing data by source.

Figure 1: Illustration of Lambda Calculation for Simple Adjusted OM Method

(c) Dispatch data analysis OM

The dispatch data analysis OM emission factor $(EF_{grid,OM-DD,y})$ is determined based on the grid power units that are actually dispatched at the margin during each hour *h* where the project is displacing grid electricity. This approach is not applicable to historical data and, thus, requires annual monitoring of $EF_{grid,OM-DD,y}$.

The emission factor is calculated as follows:

$$EF_{grid,OM-DD,y} = \frac{\sum_{h} EG_{PJ,h} \cdot EF_{EL,DD,h}}{EG_{PJ,y}}$$
(10)

	UNFCCC/CCNUCC	UNFCCC
CDM – Executive Board EB 53		
		Report
		Annex #
		Page 13
Where:		
EF _{grid,OM-DD,y}	= Dispatch data analysis operating margin CO ₂ emission factor in	year y (tCO ₂ /MWh)

grid, Oli DD, y	
$EG_{PJ,h}$	= Electricity displaced by the project activity in hour h of year y (MWh)
$EF_{EL,DD,h}$	= CO_2 emission factor for grid power units in the top of the dispatch order in hour h in
	year y (tCO ₂ /MWh)
$EG_{PJ,v}$	= Total electricity displaced by the project activity in year y (MWh)
h	= Hours in year y in which the project activity is displacing grid electricity
У	= Year in which the project activity is displacing grid electricity

If hourly fuel consumption data is available, then the hourly emissions factor is determined as:

$$EF_{EL,DD,h} = \frac{\sum_{i,n} FC_{i,n,h} \cdot NCV_{i,y} \cdot EF_{CO2,i,y}}{\sum_{n} EG_{n,h}}$$
(11)

Where:

$EF_{EL,DD,h}$	= CO_2 emission factor for grid power units in the top of the dispatch order in hour <i>h</i> in year <i>y</i> (tCO ₂ /MWh)
$FC_{i,n,h}$	= Amount of fossil fuel type <i>i</i> consumed by grid power unit <i>n</i> in hour <i>h</i> (Mass or volume unit)
NCV _{i,y}	 Net calorific value (energy content) of fossil fuel type <i>i</i> in year <i>y</i> (GJ/mass or volume unit)
EF _{CO2,i,y}	= CO_2 emission factor of fossil fuel type <i>i</i> in year <i>y</i> (t CO_2/GJ)
EG _{n,h}	= Electricity generated and delivered to the grid by grid power unit <i>n</i> in hour <i>h</i> (MWh)
n	= Grid power units in the top of the dispatch (as defined below)
i	= Fossil fuel types combusted in grid power unit <i>n</i> in year <i>y</i>
h	= Hours in year y in which the project activity is displacing grid electricity
У	= Year in which the project activity is displacing grid electricity

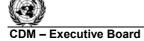
Otherwise, the hourly emissions factor is calculated based on the energy efficiency of the grid power unit and the fuel type used, as follows:

$$EF_{EL,DD,h} = \frac{\sum_{n} EG_{n,h} \times EF_{EL,n,y}}{\sum_{n} EG_{n,h}}$$
(12)

Where:

$EF_{EL,DD,h}$	= CO_2 emission factor for grid power units in the top of the dispatch order in hour h in
	year y (tCO ₂ /MWh)
$EG_{n,h}$	= Net quantity of electricity generated and delivered to the grid by grid power unit <i>n</i> in
	hour <i>h</i> (MWh)
$EF_{EL,n,y}$	= CO_2 emission factor of grid power unit <i>n</i> in year <i>y</i> (t CO_2/MWh)
n	= Grid power units in the top of the dispatch (as defined below)
h	= Hours in year y in which the project activity is displacing grid electricity





The CO₂ emission factor of the grid power units n (FE_{EL,n,y}) should be determined as per the guidance for the simple OM, using the Options A1, A2 or A3.

To determine the set of grid power units n that are in the top of the dispatch, obtain from a national dispatch centre:

- The grid system dispatch order of operation for each grid power unit of the system including power units from which electricity is imported; and
- The amount of power (MWh) that is dispatched from all grid power units in the system during each hour *h* that the project activity is displacing electricity.

At each hour h, stack each grid power unit's generation using the merit order. The group of grid power units n in the dispatch margin includes the units in the top x% of total electricity dispatched in the hour h, where x% is equal to the greater of either:

- (a) 10%; or
- (b) The quantity of electricity displaced by the project activity during hour *h* divided by the total electricity generation by grid power plants during that hour *h*.

(d) Average OM

The average OM emission factor $(EF_{grid,OM-ave,y})$ is calculated as the average emission rate of all power plants serving the grid, using the methodological guidance as described under (a) above for the simple OM, but including in all equations also low-cost/must-run power plants.

Option B should only be used if the necessary data for Option A is not available.

Step 5: Identify the group of power units to be included in the build margin

The sample group of power units m used to calculate the build margin consists of either:⁶

- (a) The set of five power units that have been built most recently;or
- (b) The set of power capacity additions in the electricity system that comprise 20% of the system generation (in MWh) and that have been built most recently.⁷

Project participants should use the set of power units that comprises the larger annual generation.

As a general guidance, a power unit is considered to have been built at the date when it started to supply electricity to the grid.

Power plant registered as CDM project activities should be excluded from the sample group *m*. However, If the group of power units, not registered as CDM project activity, identified for estimating the build margin emission factor includes power unit(s) that is(are) built more than 10 years ago then:

⁶ If this approach does not reasonably reflect the power plants that would likely be built in the absence of the project activity, project participants are encouraged to submit alternative proposals for consideration by the CDM Executive Board.

⁷ If 20% falls on part capacity of a unit, that unit is fully included in the calculation.



- (i) Exclude power unit(s) that is (are) built more than 10 years ago from the group; and
- (ii) Include grid connected power projects registered as CDM project activities, which are dispatched by dispatching authority to the electricity system.⁸

Capacity additions from retrofits of power plants should not be included in the calculation of the build margin emission factor.

In terms of vintage of data, project participants can choose between one of the following two options:

Option 1: For the first crediting period, calculate the build margin emission factor *ex ante* based on the most recent information available on units already built for sample group *m* at the time of CDM-PDD submission to the DOE for validation. For the second crediting period, the build margin emission factor should be updated based on the most recent information available on units already built at the time of submission of the request for renewal of the crediting period to the DOE. For the third crediting period, the build margin emission factor calculated for the second crediting period should be used. This option does not require monitoring the emission factor during the crediting period.

Option 2: For the first crediting period, the build margin emission factor shall be updated annually, *ex post*, including those units built up to the year of registration of the project activity or, if information up to the year of registration is not yet available, including those units built up to the latest year for which information is available. For the second crediting period, the build margin emissions factor shall be calculated *ex ante*, as described in Option 1 above. For the third crediting period, the build margin emission factor calculated for the second crediting period should be used.

The option chosen should be documented in the CDM-PDD.

Step 6: Calculate the build margin emission factor

The build margin emissions factor is the generation-weighted average emission factor (tCO₂/MWh) of all power units m during the most recent year y for which power generation data is available, calculated as follows:

$$EF_{grid,BM,y} = \frac{\sum_{m} EG_{m,y} \times EF_{EL,m,y}}{\sum_{m} EG_{m,y}}$$
(13)

Where:

where.	
$EF_{grid,BM,y}$	= Build margin CO_2 emission factor in year y (t CO_2 /MWh)
EG _{m,y}	= Net quantity of electricity generated and delivered to the grid by power unit m in year y
	(MWh)
$EF_{EL,m,y}$	= CO_2 emission factor of power unit <i>m</i> in year <i>y</i> (t CO_2 /MWh)
m	= Power units included in the build margin
v	= Most recent historical year for which power generation data is available
5	

⁸ This information shall be provided by the host country.



The CO₂ emission factor of each power unit m (EF_{EL,m,y}) should be determined as per the guidance in Step 4 (a) for the simple OM, using options A1, A2 or A3, using for y the most recent historical year for which power generation data is available, and using for *m* the power units included in the build margin.

For off-grid power plants, $EG_{m,v}$ should be determined as per the guidance in Step 4.

Step 7: Calculate the combined margin emissions factor

The combined margin emissions factor is calculated as follows:

$$EF_{grid,CM,y} = EF_{grid,OM,y} \times W_{OM} + EF_{grid,BM,y} \times W_{BM}$$
(14)

Where:

EF _{grid,BM,y}	= Build margin CO_2 emission factor in year y (t CO_2 /MWh)
EF _{grid,OM,y}	= Operating margin CO_2 emission factor in year y (t CO_2 /MWh)
WOM	= Weighting of operating margin emissions factor (%)
W _{BM}	= Weighting of build margin emissions factor (%)

The following default values should be used for w_{OM} and w_{BM} :

- Wind and solar power generation project activities: $w_{OM} = 0.75$ and $w_{BM} = 0.25$ (owing to their intermittent and non-dispatchable nature) for the first crediting period and for subsequent crediting periods;
- All other projects: $w_{OM} = 0.5$ and $w_{BM} = 0.5$ for the first crediting period, and $w_{OM} = 0.25$ and • $w_{BM} = 0.75$ for the second and third crediting period,⁹ unless otherwise specified in the approved methodology which refers to this tool.

Alternative weights can be proposed, as long as $w_{OM} + w_{BM} = 1$, for consideration by the Executive Board, taking into account the guidance as described below. The values for $w_{OM} + w_{BM}$ applied by project participants should be fixed for a crediting period and may be revised at the renewal of the crediting period.

Guidance on selecting alternative weights

The following guidance provides a number of project-specific and context-specific factors for developing alternative operating and build margin weights to the above defaults. It does not, however, provide specific algorithms to translate these factors into quantified weights, nor does it address all factors that might conceivably affect these weights. In this case, project participants are suggested to propose specific quantification methods with justifications that are consistent with the guidance provided below.

Given that it is unlikely that a project will impact either the OM or BM exclusively during the first crediting period, it is suggested that neither weight exceed 75% during the first crediting period.

Project participants can submit alternative proposal, for revision of tool or the methodology or deviation from its use, if the weightage does not reflect their situation with an explanation for the alternative weights.



Factor	Summary – Impact on weights	Further Explanation
Project size (absolute or relative to the grid size of the system or the size of other system capacity additions)	No change in weight on basis of absolute or relative size alone	Alternative weights on the basis of absolute or relative project size <i>alone</i> do not appear to be justified
Timing of project output	Can increase OM weight for highly off-peak projects; increase BM for highly on- peak projects	Projects with output is mainly off-peak can have a greater OM weight (e.g. solar PV projects in evening peak regions, seasonal biomass generation during off- peak seasons), whereas projects with disproportionately high output during on-peak periods (e.g. air conditioning efficiency projects in some grids) can have greater BM weight
Predictability of project output	Can increase OM for intermittent resources in some contexts	Projects with output of an intermittent nature (e.g. wind or solar projects) may have limited capacity value, depending on the nature of the (wind/solar) resource and the grid in question, and to the extent that a project's capacity value is lower than that of a typical grid resource its BM weight can be reduced. Potential adjustments to the OM/BM margin should take into account available methods (in technical literature) for estimating capacity value ¹⁰
Suppressed demand	Can increase BM weight for the 1 st crediting period	Under conditions of suppressed demand that are expected to persist through over half of the first crediting period across a significant number of hours per year, available power plants are likely to be operated fully regardless of the CDM project, and thus the OM weight can be reduced ¹¹ s, planning, and actors) and other considerations no

For system management (nature of local electricity markets, planning, and actors) and other considerations r guidance is available at present.

Data and parameters not monitored

Included in the monitoring methodology.

¹⁰ Capacity value refers to the impact of a capacity addition on the capacity requirements of a grid system, expressed as fraction of contribution to meeting peak demands relative to a conventional, dispatchable capacity addition or to a theoretical perfectly reliable one.

¹¹ In other words, if, consistent with paragraph 46 of the CDM modalities and procedures, one assumes that electricity could otherwise be supplied to meet suppressed demand, this electricity would need to be provided by the construction and operation of new power plants, which is embodied in the build margin. In some cases, the reason for suppressed demand may be the inability to operate existing power plants, due, for example, to lack of spare parts or lack of availability or ability to pay for fuel. In such circumstances, the baseline scenario could represent the operation of these power plants, in which case the baseline emission factor should reflect their characteristics. This situation would likely require a new methodology.



Page 18

UNFCC

III. MONITORING METHODOLOGY

All data collected as part of monitoring should be archived electronically and be kept at least for 2 years after the end of the last crediting period. 100% of the data should be monitored if not indicated otherwise in the tables below. All measurements should be conducted with calibrated measurement equipment according to relevant industry standards.

Some parameters listed below under "data and parameters" either need to be monitored continuously during the crediting period or need to be calculated only once for the crediting period, depending on the data vintage chosen, following the provisions in the baseline methodology procedure outlined above and the guidance on "monitoring frequency" for the parameter.

The calculation of the operating margin and build margin emission factors should be documented electronically in a spreadsheet that should be attached to the CDM-PDD. This should include all data used to calculate the emission factors, including:

- For each grid-connected power plant/unit the following information:
 - Information to clearly identify the plant;
 - The date of commissioning;
 - \circ The capacity (MW);
 - The fuel type(s) used;
 - The quantity of net electricity generation in the relevant year(s), 12
 - If applicable: the fuel consumption of each fuel type in the relevant year(s);
 - In case where the simple OM or the simple adjusted operating margin is used: information whether the plant/unit is a low-cost/must-run plant/unit;
- Net calorific values used;
- CO₂ emission factors used;
- Plant efficiencies used;
- Identification of the plants included in the build margin and the operating margin during the relevant time year(s);
- In case the simple adjusted operating margin is used: load data (typically in MW) for each hour of the year *y*;
- In case the dispatch data operating margin is used: for each hour *h* where the project plant is displacing grid electricity:
 - The dispatch order of all grid-connected power plants;
 - The total grid electricity demand;
 - The quantity of electricity displaced by the project activity;

¹² In case of the simple adjusted OM, this includes the five most recent years or long-term averages for hydroelectricity production.





• Identification of the plants that are in the top of the dispatch and for each plant information on electricity generation and, where hourly fuel consumption data is available, data on the types and quantities of fuels consumed during that hour.

In case off-grid power plants are included, the guidance for monitoring data and parameters related to offgrid plants provided in Annex 2 should also be followed.

The data should be presented in a manner that enables reproducing of the calculation of the build margin and operating margin grid emission factor.

Data and parameters

Data / Parameter:	$FC_{i,m,y}$, $FC_{i,y}$, $FC_{i,k,y}$, $FC_{i,n,y}$ and $FC_{i,n,h}$
Data unit:	Mass or volume unit
Description:	Amount of fossil fuel type <i>i</i> consumed by power plant / unit m , k or n (or in the
	project electricity system in case of $FC_{i,y}$ in year y or hour h
Source of data:	Utility or government records or official publications
Measurement	-
procedures (if any):	
Monitoring frequency:	 Simple OM, simple adjusted OM, average OM: Either <u>once</u> for each crediting period using the most recent three historical years for which data is available at the time of submission of the CDM-PDD to the DOE for validation (<i>ex ante</i> option) or <u>annually</u> during the crediting period for the relevant year, following the guidance in Step 3 above; Dispatch data OM: If available, <u>hourly</u> (as per Step 3 above), otherwise <u>annually</u> for the year <i>y</i> in which the project activity is displacing grid electricity or, if available, hourly. Further guidance can be found in Step 3 above;
	• BM: For the first crediting period, either once <i>ex ante</i> or annually <i>ex post</i> , following the guidance included in Step 5. For the second and third crediting period, only once <i>ex ante</i> at the start of the second crediting period
QA/QC procedures:	-
Any comment:	



Data / Parameter:	NCV _{i,y}	
Data unit:	GJ/mass or volume unit	
Description:	Net calorific value (energy content) of fossil fuel type <i>i</i> in year <i>y</i>	
Source of data:	The following data sources may be used	if the relevant conditions apply:
	Data sourceValues provided by the fuel supplier of the power plants in invoicesRegional or national average default valuesIPCC default values at the lower limit of the uncertainty at a 95% confidence interval as provided in Table 1.2 of Chapter 1 of Vol. 2 (Energy) of the 2006 IPCC Guidelines on National GHG Inventories	Conditions for using the data source If data is collected from power plant operators (e.g. utilities) If values are reliable and documented in regional or national energy statistics / energy balances
Measurement procedures (if any):	-	
Monitoring frequency:	 period using the most recent three hi at the time of submission of the CDM (<i>ex ante</i> option) or <u>annually</u> during the following the guidance in Step 3 aboo Dispatch data OM: <u>Annually</u> for the displacing grid electricity or, if avail found in Step 3 above; BM: For the first crediting period, ei 	he crediting period for the relevant year, ove; year y in which the project activity is able, hourly. Further guidance can be ther once <i>ex ante</i> or annually <i>ex post</i> , Step 5. For the second and third crediting
QA/QC procedures:		
Any comment:	The gross calorific value (GCV) of the fi are provided by the data sources used. M calorific value basis is used for CO_2 emis	Make sure that in such cases also a gross



Data / Parameter:	EF _{CO2,i,v} and EF _{CO2,m,i,v}	
Data unit:	tCO ₂ /G	
Description:	CO_2 emission factor of fossil fuel type <i>i</i>	used in power unit <i>m</i> in year <i>v</i>
Source of data:	The following data sources may be used	
	Data sourceValues provided by the fuel supplier of the power plants in invoicesRegional or national average default valuesIPCC default values at the lower limit of the uncertainty at a 95% confidence interval as provided in table 1.4 of Chapter1 of Vol. 2 (Energy) of the 2006 IPCC Guidelines on National GHG Inventories	Conditions for using the data source If data is collected from power plant operators (e.g. utilities) If values are reliable and documented in regional or national energy statistics / energy balances
Measurement procedures (if any):	-	
Monitoring frequency:	 available at the time of submission of validation (<i>ex ante</i> option) or <u>annual</u> relevant year, following the guidance Dispatch data OM: <u>Annually</u> for the displacing grid electricity or, if avail found in Step 3 above; BM: For the first crediting period, ei 	nt three historical years for which data is of the CDM-PDD to the DOE for <u>ly</u> during the crediting period for the e in Step 3 above; year y in which the project activity is able, hourly. Further guidance can be ther once <i>ex ante</i> or annually <i>ex post</i> , Step 5. For the second and third crediting
QA/QC procedures:	-	<u> </u>
Any comment:	-	



Data / Parameter:	$EG_{m,y}, EG_{y}, EG_{k,y}$ and $EG_{n,h}$
Data unit:	MWh
Description:	Net electricity generated by power plant/unit m, k or n (or in the project
	electricity system in case of EG_y) in year y or hour h
Source of data:	Utility or government records or official publications
Measurement	-
procedures (if any):	
Monitoring	• Simple OM, simple adjusted OM, average OM: Either <u>once</u> for each crediting
frequency:	period using the most recent three historical years for which data is available at the time of submission of the CDM-PDD to the DOE for validation (ex- ante option); or <u>annually</u> during the crediting period for the relevant year, following the guidance in Step 3 above;
	• Dispatch data OM: <u>Hourly</u> . Further guidance can be found in Step 3 above;
	• BM: For the first crediting period, either once <i>ex ante</i> or annually <i>ex post</i> ,
	following the guidance included in Step 5. For the second and third crediting
	period, only once ex ante at the start of the second crediting period
QA/QC procedures:	-
Any comment:	-

Data / Parameter:	EG _{PJ,h} and EG _{PJ,y}
Data unit:	MWh
Description:	Electricity displaced by the project activity in hour h of year y, or in year y
Source of data:	As specified by the underlying methodology
Measurement	As specified by the underlying methodology
procedures (if any):	
Monitoring	Hourly or yearly, as applicable
frequency:	
QA/QC procedures:	As specified by the underlying methodology
Any comment:	

Data / Parameter:	$\eta_{m,y}$ and $\eta_{k,y}$
Data unit:	-
Description:	Average net energy conversion efficiency of power unit <i>m</i> or <i>k</i> in year <i>y</i>
Source of data:	Use either:
	 Documented manufacturer's specifications (if the efficiency of the plant is not significantly increased through retrofits or rehabilitations); or For grid power plants: data from the utility, the dispatch center or official records if it can be deemed reliable; or The default values provided in the table below in Annex 1 (if available for the type of power plant)
Measurement	-
procedures (if any):	



Monitoring frequency:	Once for the crediting period
QA/QC procedures:	If the data obtained from the manufacturer, the utility, the dispatch center of official records is significantly lower than the default value provided in Annex 1 for the applicable technology, project proponents should assess the reliability of the values, and provide appropriate justification if deemed reliable. Otherwise, the default values provided in Annex 1 shall be used
Any comment:	

Data / Parameter:	CAP _m
Data unit:	MW
Description:	Total capacity of off-grid power plants included in off-grid power plant class m
Source of data:	Survey on off grid-power plants, as per Annex 2
Measurement	As per Annex 2
procedures (if any):	
Monitoring	As per the provisions in Step 3 of this tool
frequency:	
QA/QC procedures:	-
Any comment:	Only applicable if Option II is chosen in Step 2 of this tool

Data / Parameter:	PLF _{default,off-grid,y}
Data unit:	dimensionless
Description:	Plant load factor for off-grid generation in year y
Source of data:	Default value of 300 hours per year, or calculate on the basis of equation 7
Measurement	-
procedures (if any):	
Monitoring	As per the provisions in Step 3 of this tool
frequency:	
QA/QC procedures:	-
Any comment:	Only applicable if Option II is chosen in Step 2 of this tool and if Option 3 is
	chosen to determine $EG_{m,y}$ in Step 4 of this tool

Data / Parameter:	T _{grid,y}
Data unit:	hours
Description:	Average time the grid was available to final electricity consumers in year <i>y</i>
Source of data:	Utility or government records or official publications
Measurement	-
procedures (if any):	
Monitoring	-
frequency:	
QA/QC procedures:	-
Any comment:	Only applicable if Option II is chosen in Step 2 of this tool and if Option 3 is
	chosen to determine $EG_{m,y}$ in Step 4 of this tool and if equation (7) is applied



UNFCCC/CCNUCC

UNFCCC

EB 53 Report Annex # Page 24

Data / Parameter:	Other parameters related to off-grid power plants
Data unit:	As per Annex 2
Description:	As per Annex 2
Source of data:	As per Annex 2
Measurement	As per Annex 2
procedures (if any):	
Monitoring	As per Annex 2
frequency:	
QA/QC procedures:	As per Annex 2
Any comment:	-



	Grid power plants	
Generation Technology	Old units (before and in 2000)	New units (after 2000)
Coal	-	-
Subcritical	37%	39%
Supercritical	-	45%
Ultra-upercritical	-	50%
IGCC	-	50%
FBS	35.5%	-
CFBS	36.5%	40%
PFBS	-	41.5%
Oil	-	-
Steam turbine	37.5%	39%
Open cycle	30%	39.5%
Combined cycle	46%	46%
Naural gas	-	-
Steam turbine	37.5%	37.5%
Open cycle	30%	39.5%
Combined cycle	46%	60%

Annex 1: Default efficiency factors for power plants

			Off-	grid power p	olants		
		Nom	inal capacity	of power pl	ants (CAP, ir	ı kW)	
Generation Technology	CAP≤10	10 <cap≤50< th=""><th>50<cap≤100< th=""><th>100<cap<200< th=""><th>200<cap≤400< th=""><th>400<cap≤1000< th=""><th>CAP>1000</th></cap≤1000<></th></cap≤400<></th></cap<200<></th></cap≤100<></th></cap≤50<>	50 <cap≤100< th=""><th>100<cap<200< th=""><th>200<cap≤400< th=""><th>400<cap≤1000< th=""><th>CAP>1000</th></cap≤1000<></th></cap≤400<></th></cap<200<></th></cap≤100<>	100 <cap<200< th=""><th>200<cap≤400< th=""><th>400<cap≤1000< th=""><th>CAP>1000</th></cap≤1000<></th></cap≤400<></th></cap<200<>	200 <cap≤400< th=""><th>400<cap≤1000< th=""><th>CAP>1000</th></cap≤1000<></th></cap≤400<>	400 <cap≤1000< th=""><th>CAP>1000</th></cap≤1000<>	CAP>1000
Reciprocant engine system (e.g. diesel-, fuel oil-, gas- engines)	28%	33%	35%	37%	39%	42%	45%
Gas turbine systems	28%	32%	34%	35%	37%	40%	42%
Small boiler/steam/turbine system	7%	7%	7%	7%	7%	7%	N/A





Annex 2: Procedures related to off-grid power generation

The procedures in this annex serve to (a) identify those off-grid power plants that are eligible for inclusion in the grid emission factor and to (b) collect the necessary data to include them in the calculations of the operating and build margin emission factors of this tool.

Step 1: Obtain data on off-grid power generation

Data on off-grid power generation is usually not readily available and has to be collected to include offgrid power generation in the grid emission factor. The collection of data on off-grid power generation has two purposes: data is required to determine whether an identified power plant qualifies as "off-grid power plant", as defined in the definitions section; and data is required to calculate the emissions and electricity generation from off-grid power plants.

For this purpose, project proponents can conduct an own survey, or use existing data (if such data provides the necessary information as outlined further below and if the existing data has the vintage as required per this tool).

The collected data can be used in the following two ways:

- (a) **Direct use of data on a plant-by-plant basis:** Include in the emission factor only those off-grid power plants for which the necessary data is available or is collected. Ensure that the plants selected for inclusion in the grid emission factor are reasonably representative for the overall off-grid power generation in the electricity system;¹³
- (b) **Statistical evaluation of the data based on sampling:** Collect the necessary data for a representative and appropriately stratified sample of off-grid power plants and infer the data to the entire electricity system.

Document in the CDM-PDD which approach is followed.

Step 1.1: Choose the data to be collected

Document which data is collected for each (sampled) off-grid power plant. Table 1 provides the minimum data that must be collected for each (sampled) off-grid power plant p.

¹³ For example, information on off-grid power generation could only be available for some sectors of the economy. In this case, only the plants from these sectors may be included in the grid emission factor. However, in including selected plants, no systematic bias should be introduced (e.g. by including only coal fired plants).

Executive Board

EB 53 Report Annex # Page 27

Table 1: Minimum data/information to be collected on each off-grid power plant p

Data	Description
CAP _p :	Nominal electric capacity of the off-grid power plant p (MW)
TECH _p :	The type of technology of the off-grid power plant p. This should include, <i>inter alia</i> , the
	following types of technologies:
	(a) Reciprocating engines
	(b) Steam turbine
	(c) Gas turbine
	(d) Combined cycle power generation
	(e) Hydro, solar wind or geothermal power generation
FUEL _p :	The fuel type(s) used in the off-grid power plant p. This should include at least the
	following fuel types:
	(a) Diesel
	(b) Gasoline
	(c) Kerosene
	(d) Natural gas
	(e) Coal
	(f) Biomass/biofuels
	(g) Any relevant blends or other fuels
GRID _p :	Are the consumers supplied by the off-grid power plant also connected to an electricity grid
	which is capable of supplying their power demand entirely during time intervals where grid
	electricity is available, reliable and stable? (True/false)
SWITCH _p :	Can the consumers supplied by the off-grid power plant easily switch between electricity
	supply from the grid and off-grid power plants? This applies, for example, if the consumers
	have a manual or automatic change-over-switch system in place. (True/false)

In addition, other data may be collected, depending on how the requirements of this annex for inclusion of an off-grid power plant p in the grid emission factor are assessed and on which options are used in Step 3 of the tool to calculate the emission factor for a class of off-grid power plants m (Option A1, A2 or A3) and the electricity generation by a class of off-grid power plants m (Option 1, 2 or 3). This may include the following data:

Data	Description	Explanation
DATE _{start,p} :	Year of first commissioning of the off-grid	This data is required for inclusion of off-grid
	power plant p (year)	power in the BM emission factor
EG _{p,y} :	Electricity generation of off-grid power	This data is required if Option 1 is used to
	plant p in year y (MWh)	determine $EG_{m,y}$ in Step 4 of the tool
$FC_{p,i,y}$:	Amount of fuel type <i>i</i> consumed by off-grid	This data is required if Option A1 in Step 4 of
	power plant p in year y (mass or energy	this tool is applied of if Option 2 is used to
	unit)	determine $EG_{m,y}$ in Step 4 of the tool
NCV _{p,i,y} :	Net calorific value of fuel type i consumed	This data is required if Option A1 or Option 2
	by off-grid power plant p in year y	in Step 4 of this tool is applied and if the
	(GJ/mass or energy unit)	IPCC default values are not used

Table 2: Additional data that may be collected on off-grid power generation



Data	Description	Explanation
OMC _{p,y} :	Variable operation and maintenance costs of off-grid power plant <i>p</i> in year <i>y</i> (currency/MWh)	This is data is required if in Step 2 the third condition is demonstrated by using Option (a)
T _{EL,p,y} :	Tariff of purchasing grid electricity for consumers supplied by off-grid power plant p in year y	This is data is required if in Step 2 the third condition is demonstrated by using Option (a)

Note that the same data collection approach should be applied to all off-grid plants in one sector (e.g. industrial, commercial and residential sector).

Step 1.2: Define the classification of off-grid power plants

To facilitate data collection and calculations, off-grid power plants should be classified in different classes of off-grid power plants. All off-grid power plants included in one class are considered as one single power unit for the calculations in this tool.

Off-grid power plants should be classified according to their capacity (CAP_p) , fuel type $(FUEL_p)$, and type of technology $(TECH_p)$. If off-grid power plants are also included in the build margin, their vintage needs to be determined based on the start date of operation $(DATE_{start,p})$. In this case, the classes have to be differentiated into three data vintages: plants with up to five years of operation, plants with up to 10 years of operation and plants with more than 10 years of operation.

If default efficiencies, as provided in Annex 1 of this tool, are used to determine the emission factor for a power plant (see Option A2 in Step 4 of this tool), the power plant classification provided in Annex 1 should be used. If the Options A1 and/or A3 in Step 4 of this tool are applied to determine the emission factors for off-grid power plant classes, project participants may also use their own classification.

Step 1.3: Define the sectors for which data is collected

Define for which sectors (e.g. households, commercial sector) or industries data on off-grid electricity generation is collected or whether data is collected for the whole economy. The project participants may deliberately choose the sectors for which data is collected; however, the sectors should be clearly and unambiguously defined (e.g. which size of companies or households, the geographical area covered, etc) and the selection should include any systematic bias (e.g. by including only a sub-sector which uses only coal as fuel while less carbon intensive fuels are used in other sub-sectors).

Step 1.4: Establish the survey design and management scheme (applicable if a survey is used)

Document transparently the design and methodology of the survey, following best practices in survey design and statistics. In doing so, the following guidance shall be applied:

- The institution conducting the survey should have relevant experience with undertaking surveys;
- Ensure a proper stratification within the geographical area of the electricity system and within the different users of off-grid power generation (e.g. considering relevant differences between sectors, household income, etc). To this end, it may be necessary to conduct a pre-survey to collect information which sectors, companies or households typically use off-grid power plants;





- The results of the survey should be used to derive global estimates adjusted for their uncertainty at a 95% confidence level in a conservative manner (using the upper or lower uncertainty bound whatever is conservative);
- The methods used to collect data should strive to avoid any bias and should ensure random sampling in the various strata;
- Provide objective and transparent methods for data collection;
- Ensure that appropriate procedures for data verification are in place, including relevant quality assurance and quality control methods;

The DOE should carefully evaluate and confirm that the survey was conducted in accordance with these principles and best practices for conducting and evaluating surveys.

Step 1.5: Collect the data or use existing data sources

Collect the data or use relevant existing data sources. Exclude all plants for the sample for which not all necessary data (as identified in Step 1.1 of this annex) could be collected.

Step 2: Exclude plants that do not qualify as off-grid power plants

This step aims to exclude those power plants from the sample or other data source which cannot be considered as off-grid power plants according to the definition provided above. To this end, exclude those plants from the sample or other source of information for which one of the three following conditions is not met:

- $GRID_p = true;$
- SWITCH_p = true;
- Whenever the grid is reliable and stable, the consumers purchase electricity only from the grid and the off-grid power plant is not operating. This can be demonstrated in one of the following ways:
 - (a) $OMC_{p,y} > T_{EL,p,y}$; or
 - (b) Log book data on the hours of operation of the off-grid power plant p and the quality and availability of grid supply clearly shows that the plant only operated when the grid was not reliable and stable; or
 - (c) Demonstrate that $OMC > T_{EL}$ once for all off-grid power plants included in a class of offgrid power plants and a sector by showing that this condition generally applies to all plants in the class and sector, e.g. using the fuel costs (e.g. official statistics or projections on fuel prices), the efficiency of the plants in that class (e.g. using typical the default efficiencies provided in Annex 1) and relevant information on electricity purchase costs in the sector (e.g. statistics on electricity prices).

Step 3: Aggregate data according to classes of off-grid power plants

In the case of direct use of the data on a plant-by-plant basis (Option a in the introduction to Step 1), allocate the collected data to the classes of off-grid power plants.

In the case of a statistical evaluation of the data based on sampling (Option b in the introduction to Step 1), allocate the collected data to the applicable stratum. Use the results of the survey to derive global

UNFCCC/CCNUCC



UNFCC

estimates for the total population, for each class of off-grid power plants m, adjusting conservatively for the uncertainty at a 95% confidence level.¹⁴

Step 4: Assess the extent of off-grid power

The effects of feeding additional electricity to the grid or saving electricity demand on off-grid power plants connected to the system are associated with significant uncertainty. For this reason, a significant amount of off-grid power should exist to include these plants in the grid emission factor.

The inclusion of off-grid power plants in the grid emission factor is only allowed if one of the following two conditions is met:

- The total capacity of off-grid power plants (in MW) is at least 10% of the total capacity of grid power plants in the electricity system; or
- The total power generation by off-grid power plants (in MWh) is at least 10% of the total power generation by grid power plants in the electricity system.

If one of these conditions are not met, then off-grid power plants cannot be included in the calculation of the grid emission factor of the electricity system. Otherwise, proceed to next step.

Step 5: Assess the reliability and stability of the grid and that this is primarily due to constraints in generation, and not to other aspects such as transmission capacity

It has to be demonstrated that the grid to which project participants have access is not reliable and not stable and that this is primarily due to constraints in generation and not due to other issues, such as limited transmission capacity. To this end, it needs to be demonstrated that

- Shortages, blinks, black-outs, load shedding and/or large variations in frequency and voltage ranges are common practice in the grid operation. Supporting evidence describing the number, duration and extent of events related to instability and unreliability of the grid has to be provided based on project participants or third parties statistics or surveys; and
- This situation is primarily due to constraints in generation, and not to other aspects such as transmission capacity.

¹⁴ Note that this should not include power plants which did not qualify as off-grid following the procedures in Step 2.

EB 53 Report Annex # Page 31

History of the document

- - - - -

 The use of dispatch data analysis for the calculation of the operating margin emission factor shall be used if the data required to apply this option is publicly available (see EB 50, para 28); Revision of editorial nature in the step 4 of annex 2, to remove an inconsistency in the previous version of the text. Inclusion of provisions to allow for the inclusion of off-grid power plants in the calculation of the previous Option A in the operating margin emission factor calculation, as this option is covered by the previous Option B1 (A1 after revision)
 2009 the calculation of the electricity system emission factor; and Deletion of the previous Option A in the operating margin emission factor calculation, as this option is covered by the previous Option B1 (A1 after
 Editorial revision to: Incorporate the "Tool to calculate baseline, project and/or leakage emissions from electricity consumption"; and Provide additional clarification on the composition of a sample group for the calculation of the build margin.
ex 5 Initial adoption.